

January 2 0 2 4

Healthcare Parts &

Healthcare Parts & Accessories

Wheelchair Parts

COMPARE & SAVE

Offering the Lowest Pricing Around with Wholesale Pricing







Shop Online - www.ocelco.com



Or Call 1-800-328-5343

Office Hours: Monday thru Friday 7:00 am to 4:30 pm (CST)

Table of Contents

Accessories | 46-49 Adaptive Postioners | 49-57 Armrests | 11-13 Axles, Bolts, & Nuts | 26-27 Bearings | 1-7 Brakes | 22-24 Calf Pads | 38 Cushions | 51-55 Custom Upholstery | 14 E&J Upholstery | 16-17 Foot and Legrest Parts | 39-40 Foot and Legrests | 41-45 Forks & Spacers | 36 Front Rigging | 43-47 Grips & Caps | 8 Handrim Parts | 27 Hoyer Lifts & Parts | 62-65 Invacare Upholstery | 18-19

Knee Scooters / Walkers | 61 Legrest Release Levers | 37 Medical Equipment | 66 Pads & Cushions | 52-57 Pads, Cushions, & Trays | 51 Pill Management | 68 PVC Shower/Commode Chairs | 58 Quickie Upholstery | 20 Safety Belts | 67 Seat Rail Guides & Button Locks | 9 Skirt Guards | 10-11 Snap-On-Tires | 28 Spacers / Screws / Clips | 25 Tire Tools | 27 Tires, Tubes, & Inserts | 29-33 Trays | 67 Upholstery | 14-21 Upholstery Sets | 21 Wheelchairs | 60 Wheels | 32-35 Wheels, Forks, & Spacers | 21

Company Policy

ATTENTION: You'll get attentive, informed, person to person service whether you're placing an order or making an inquiry. Our customer service representatives will serve you promptly,

an order or making an inquiry. Our customer service representatives will serve you promptly, efficiently and courteously. We stand firmly behind the Ocelco name.

TERMS: Our terms are NET 45 DAYS, 2% discount if paid within 30 days (excluding Credit Card payments & freight is NOT discountable) on all new and current accounts. Payment In Advance if not current. Payments become due 45 days after the invoice date, if the order is complete or not. Shipments will be held if an account contains invoices over 45 days past due. The account will go on permanent Payment In Advance when there is a history of past dues. All items sold on open accounts are secured items until paid in full. Third party collection fees and legal fees must be paid in full before an account can be reopened.

\$30.00 NSF Fee will be charged on all returned checks

FREIGHT: Freight will be prepaid and added to your invoice. Freight charges are part of your

FREIGHT: Freight will be prepaid and added to your invoice. Freight charges are part of your invoice and are due accordingly.
Freight charges are not discountable.

PROOF OF DELIVERY: Ocelco will provide proof of delivery at your request. The fee for proof of delivery is \$15 if the customer received the package, no charge if it was lost in delivery. Be absolutely sure you did not receive the package before calling for proof of delivery.

PRICES: All prices are subject to change without notice. Prices reflect single unit cost, except where noted, no quantity discounts allowed. In the past, 95% of our prices remained in effect for

more than one year. However, there may be price changes in accordance with our suppliers.

MINIMUM ORDER: No Order is too small.

RETURNS: No item will be accepted for return after 15 days from date of purchase. All returns must be labeled with a return authorization number which can be obtained from our customer. service department. Claims for shortage, breakage or any other reason must be made within 48 hours of receipt. Shipping containers must be kept if shipment is damaged or short. All returns are subject up to a 35% restocking fee. The customer is responsible for all freight charges incurred.

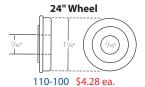
CANCELLATION CHARGES: Orders may be canceled without charge providing your request is received prior to shipment. If the merchandise has been shipped there will be up to 35% restocking fee, plus all freight charges incurred. Please get cancellation conformation to avoid

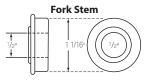
OTHER ORDER INFORMATION: We reserve the right to split shipments. We sell on first come first serve basis. Where available, substitutions will be shipped if the product ordered is not available or discontinued.

We accept:



Old Style Everest & Jennings Bearings



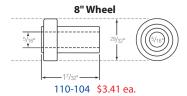


115-117 \$3.29 ea.

Bearing Sets

Bearing set for chair with 7/16" axle on 24" wheel 2 ea. 110-100 24" Wheel 2 ea. 110-104 8" Wheel 2 ea. 115-117 Fork Stem 118-100 \$20.05 set





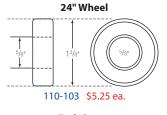
Bearing set for chair with 5/8" axle on 24" wheel 2 ea. 110-101 24" Wheel 2 ea. 115-117 Fork Stem 118-101 \$23.39 set

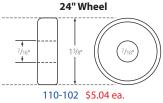
Invacare Bearings

Bearing Sets

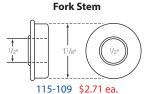
Bearing set for chair with 5/8" axle on 24" wheel2 ea. 110-103 24" Wheel
2 ea. 115-113 8" Wheel
2 ea. 115-109 Fork Stem

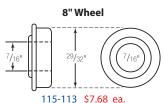
118-103 \$24.36 set



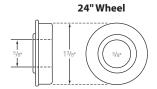


Bearing set for chair with 7/16" axle on 24" wheel2 ea. 110-102 24" Wheel
2 ea. 115-113 8" Wheel
2 ea. 115-109 Fork Stem
118-102 \$24.36 set

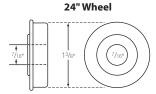




Theradyne Bearings



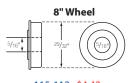
115-105 \$3.29 ea.



115-103 \$3.29 ea.

24" Wheel





115-112 \$4.42 ea.

8" Wheel 7/16" 29/32" (7/16")

115-113 \$7.68 ea.

Fork Stem

115-117 \$3.29 ea.

Bearing Sets

118-106 \$26.80 set

Bearing set for chair with 1/2" axle on 24" wheel2 ea. 115-104 24" Wheel
2 ea. 115-113 8" Wheel
2 ea. 115-117 Fork Stem

Bearing set for chair with 5/8" axle on 24" wheel 2 ea. 115-105 24" Wheel 2 ea. 115-113 8" Wheel 2 ea. 115-117 Fork Stem 118-105 \$23,29 set

Bearing set for chair with 7/16" axle on 24" wheel2 ea. 115-103 24" Wheel
2 ea. 115-113 8" Wheel
2 ea. 115-117 Fork Stem
118-104 \$23.66 set



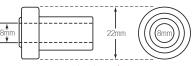
Metric/Medline Bearings

Medline, Drive

8" Wheel - 8mm x 22mm

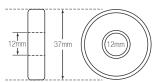
Set includes 2 bearings and 1 bushing.

Sealed outside



112-112 w/bushing \$29.67 set

Medline 24" Wheel without flange 12mm x 37mm



Precision Sealed outside & inside

112-110 12mm \$4.40 ea. 112-111 15mm \$19.27 ea.

Medline, New Everest & Jennings 8" Wheel 8mm x 22mm Precision Sealed outside & inside

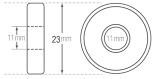


112-102 w/o bushing \$3.66 ea.

Drive Fork Stem 13mm x 28mm 13mm 28mm

112-114 w/o flange \$3.83 ea. 112-113 with flange \$20.12 ea.

Drive Wheel Bearing without flange 11mm x 23mm Cruiser III



112-115 \$21.34 ea.

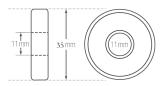
Quickie Bearings

Precision Sealed outside & inside



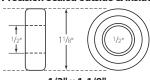
5/16" x 7/8" 112-102 \$3.66 ea.

Drive 24" Wheel without flange 11mm x 35mm Cruiser and Silver Sport



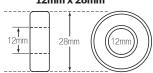
112-106 \$21.33 ea.

Fork Stem & 24" Wheel Precision Sealed outside & inside



1/2" x 1-1/8" 115-110 \$4.69 ea.

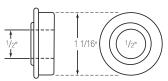
Medline, Drive & New Everest & Jennings **Fork Stem** 12mm x 28mm



Precision Sealed outside & inside

112-101 w/o flange \$4.40 ea. 112-104 with flange \$13.37 ea.

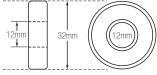
Theradyne & **Everest & Jennings Fork Stem**



1/2" x 1-1/16" with 1-3/16" flange 115-117 \$3.29 ea.

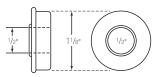
12mm x 32mm

Precision Sealed outside & inside



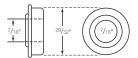
112-100 w/o flange \$4.40 ea. 112-103 with flange \$12.62 ea.

Colson 8" Wheel, Invacare Fork Stem. and some Gendron Fork Stems



1/2" x 1-1/8" with a 1-1/4" flange 115-109 \$2.71 ea.

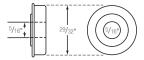
Theradyne, Invacare & some Gendron 8" Wheel



7/16" x 29/32" with a 1-1/16" flange

115-113 Deluxe \$7.68 ea. 115-130 Econo \$2.24 ea.

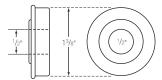
Theradyne 8" Wheel



5/16" x 29/32" with 1" flange

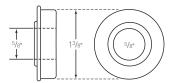
115-112 \$4.42 ea.

Theradyne & some Gendron 24" Wheel



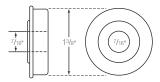
1/2" x 1-3/8" with 1-1/2" flange 115-104 \$5.47 ea.

Theradyne 24" Wheel



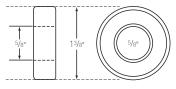
5/8" x 1-3/8" with 1-1/2" flange 115-105 \$3.29 ea.

Theradyne 24" Wheel



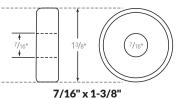
7/16" x 1-3/8" with 1-1/2" flange 115-103 \$3.29 ea.

Invacare 24" Wheel



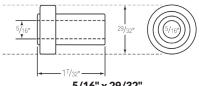
5/8" x 1-3/8" 110-103 \$5.25 ea.

Invacare 24" Wheel



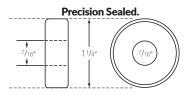
110-102 \$5.04 ea.

Old Everest & Jennings 8" Wheel



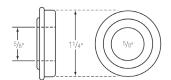
5/16" x 29/32" 110-104 \$3.41 ea.

Old Everest & Jennings 24" Wheel



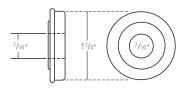
7/16" x 1-1/4" with out flange 110-106 Disc.

Everest & Jennings 24" Wheel



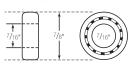
5/8" x 1-1/4" with a 1-3/8" flange 110-101 \$4.40 ea.

Everest & Jennings 24" Wheel



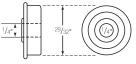
7/16" x **1-1/4"** with a **1-3/8"** flange 110-100 \$4.28 ea.

7/16" x 7/8"

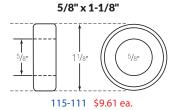


115-121 \$9.44 ea.

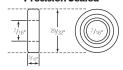
1/4" x 29/32" with a 1" flange



115-115 Disc.

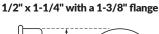


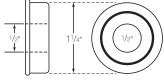
7/16" x 29/32" **Precision Sealed**



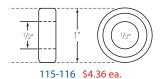
115-114 3/16" Thick, std 115-125 5/16" Thick

\$3.29 ea. \$3.29 ea.

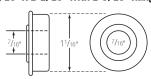




1/2" x 1"



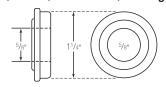
7/16" x 1-1/16" with 1-3/16" flange



115-119 \$4.98 ea.

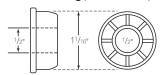
5/8" x 1-1/4" with a 1-11/32" flange

115-101 \$11.02 ea.

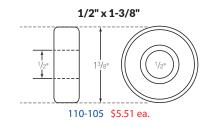


115-102 \$10.61 ea.

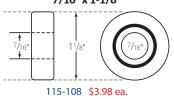
Plastic Bearing (Not MRI Safe)



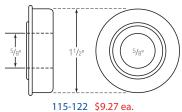
1/2" x 1-1/16" with 1-3/16" flange 115-118 \$22.09 ea.



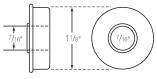
7/16" x 1-1/8"



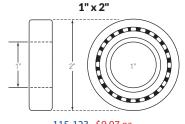
5/8" x 1-1/2" with a 1-5/8" flange



7/16" x 1-1/8" with a 1-1/4" flange

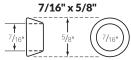


115-107 \$3.19 ea.

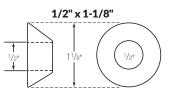


115-123 \$9.97 ea.

Bearing Cone

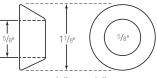


116-100 \$4.40 ea.



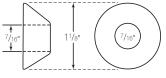


116-102 \$3.29 ea.



5/8" x 1-1/8" 116-103 Disc.

Invacare 24" Wheel & Fork Stem



7/16" x 1-1/8" 116-101 \$3.29 ea.

Ball Bearings



Invacare **Fork Stem** 5/8" I.D. 111-100 \$3.29 ea.



111-103 Disc

Invacare Fork Stem 7/8" I.D. 111-101 Disc.



24" Wheel **1" I.D.** 111-102 \$1.46 ea

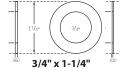
Thrust Washers

Invacare Fork Stem



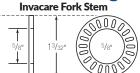
5/8" x 1-3/32"

117-101 .060 thick \$1.27 ea. 117-102 .030 thick \$1.33 ea.



117-103 .060 thick \$1.33 ea. 117-104 .030 thick \$1.33 ea.

Thrust Bearings



5/8" x 1-3/32" 113-101 \$3.61 ea.

Invacare Fork Stem



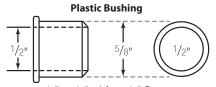
3/4" x 1-1/4" 113-102 \$4.11 ea.

Felt Washer 5/8" I.D. 117-100 \$4.17 ea.



117-110 \$.80 ea.

Nylon White Washer



1/2" x 5/8" with a 3/4" flange 119-100 Disc.

Invacare Fork Stem



Needle Bearing 113-100 \$7.15 ea.

Plastic Bearings used on MRI Wheelchairs or Pool Chairs



MRI Fork/Caster Stem with 1 1/2" Flange 1/2" ID x 1 1/16" OD 115-128 \$22.09 ea.



MRI Rear Wheel with 1 3/8" Flange 18" and 20" Chair 7/16" ID x 1 1/4" OD 115-127 \$22.09 ea. 22" and 24" Chair (not 24" HeavyDuty) 5/8" ID x 1 1/4" OD 115-126 \$23.43 ea.

MRI 8" x 1" Front Wheel with 5/16" axle 18" to 24" Chair 5/16" ID x 29/32" OD 115-129 \$22.09 ea. MRI 8" x 2" Front Wheel

24" to 26" Heavy Duty Chair

5/16" ID x 7/8" OD 115-131 \$22.09 ea.



MRI Rear Wheel with 1 1/4" Flange and 1 3/8" Flange 24" and 26" Wide **Heavy Duty Chairs** 5/8" ID x 1 1/16" OD 115-106 \$22.09 ea.

MRI Rear Wheel, Ceramic Ball Bearing with 1 3/8" Flange Heavy Duty Chair 5/8" ID x 1 1/4" OD 115-132 \$76.79 ea.

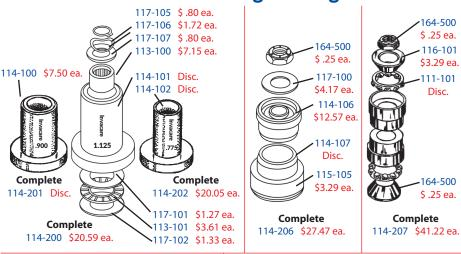
Thrust Bearings Invacare Fork Stem



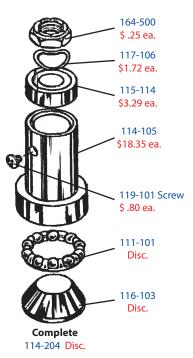
3/4" x 1-1/4" 5/8" x 1-3/32" 113-101 \$3.61 ea. 113-102 \$4.11 ea.

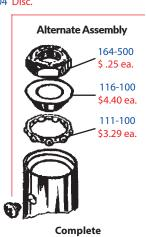
Visit us online

Invacare Bearing Housings

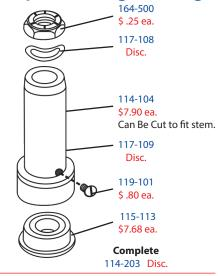


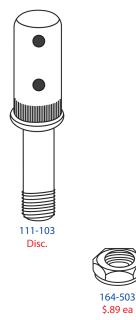
Invacare Bearing Housing Theradyne Bearing Housing



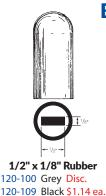


114-200 \$20.59 ea.









Brake Grips



5/8" Dia. Rubber 120-111 Black \$4.95 ea.

5/8" x 3/32" Rubber

120-102 Grey \$2.50 ea. 120-113 Black \$1.40 ea.

5/8" x 1/8" Rubber 120-101 Grey \$1.14 ea.

120-110 Black \$1.14 ea.



All Drive Wheelchairs **Most Medline**

120-119 \$4.50 ea.

Legrest Grips





1/2" x 1/8" Rubber 120-100 Grey Disc. 120-109 Black \$1.14 ea.

Attendant Foot Lift



Rubber 125-106 Grey Disc. 125-107 Black \$2.71 ea.

Black Plastic Plugs



5/8"

124-103

\$1.27 ea.



3/4"

124-104

\$1.33 ea.



\$1.33 ea.

7/8" 124-105

124-107 \$1.33 ea.



124-100

\$1.38 ea.

125-101 Grey

3/4"





7/8" 124-102 \$1.64 ea.



124-108 \$1.38 ea.

Tube Caps



Plastic

125-105 Grey \$1.33 ea. 125-102 Black \$0.79 ea. 125-100 Brown \$1.33 ea.

Disc. 125-104 Black \$1.17 ea.

Rubber

Rubber Cap

Black Rubber Cap for Legrest Release Lever 125-103

\$1.98 ea.

Hand Grips



Fits over 7/8" O.D. Tubing

121-144 Grey Plastic \$2.07 ea. 121-146 Black Plastic \$1.70 ea.



Fits Most Drive Wheelchairs

121-142 Black Plastic \$12.59 pr.

Wheelchair Grip Sets



Invacare Grip Sets

128-102 Grey Set Disc. 128-103 Black Set \$12.00 set

4 ea. Plastic Tube Cap 7/8"

2 ea. Plastic Hand Grip 7/8" 2 ea. Plastic Journal Cap 1-1/4" I.D.

2 ea. Plastic Hub Cap

2 ea. Brake Grip 1/2" x 5/32" 2 ea. Brake Grip 1/2" x 1/8"

Everest & Jennings Grip Sets

128-100 Grey Set Disc. 128-101 Black Set \$14.10 set

2 ea. Rubber Tube Cap 7/8"

2 ea. Plastic Hand Grip 7/8"

2 ea. Plastic Journal Cap 1-13/64" I.D.

2 ea. Plastic Hub Cap

2 ea. Brake Grip 5/8" x 1/8"

2 ea. Brake Grip 1/2" x 1/8"

2 ea. Footrest Bumper 3/4"



Journal Caps



Black Rubber fits 1" tubing 123-106 \$1.83 ea.



1-13/64" I.D.

123-100	Chrome \$1.11 ea.
123-102	Grey Plastic \$1.77 ea.
123-105	Black Plastic \$1.77 ea.



1-1/4" I.D.

123-104	Chrome Steel	\$1.87 ea.
123-101	Grey Plastic	Disc.
123-103	Black Plastic	\$1.25 ea.

Hub Caps



Everest & Jennings Plastic

122-100 Grey \$1.75 ea. 122-112 Black \$1.28 ea.



Invacare Plastic

122-101 Grey \$1.52 ea. 122-109 Black \$1.78 ea.



Drive Black Plastic 122-116 \$20.07 ea.



Theradyne **Black Plastic** 122-102 \$4.44 ea.



Large Hub Cap Twist-On, Plastic 122-106 Grey \$3.71 ea. 122-110

Black \$3.71 ea.



Large Hub Cap Flush Mount, Plastic 122-107 Grey \$3.29 ea. 122-111 Black Disc.

Rail Guide Spring 126-104 \$11.00 ea.

Rail Glides



Plastic Detach. Arm

126-102 White \$2.68 ea. 126-116 Black \$2.63 ea.



Plastic Fixed Arm

126-105 White \$2.63 ea. 126-117 Black \$2.63 ea.



Rear Seat Guide **Most Drive**

126-112 Black \$4.31 ea.



Front Seat Rail Glide - Drive 126-124 Black \$4.64 ea.



Drive 126-127 Black \$15.80 ea.



Black Coated Chrome Steel Steel Fixed Arm Detach, Arm

126-103 126-106 \$11.00 ea. Disc.

Arm Tube Plugs





Invacare Arm Tube Plug 109-112 \$8.84 ea.

Invacare Arm **Tube Plug** 109-110 \$11.00 ea.



126-114 Left \$51.08 ea.





800-328-5343 with the following information: Make of Chair, Model of Chair, and Serial Number

Invacare Arm Release Knob



Fits Most Invacare Chairs 109-109 \$9.25 ea.

Pivot Links

Black Plastic, fits Drive Cruiser Wheelchairs 126-140-16 6-1/2" Long for 16" Chair \$65.06 ea.

126-140-18 7" Long for 18" Chair \$78.49 ea. 126-140-20 8" Long for 20" Chair \$78.49 ea.

Black Plastic

126-115 Invacare 16" to 18" Chairs \$13.76 ea. Invacare 20" to 22" Chairs 126-141 \$13.76 ea. 126-138 Medline Excel K4 \$25.96 ea.



Button Locks







109-115 \$8.07 ea.

For Non Magnetic **MRI and Pool Chairs**

109-113 \$35.35 ea.



109-111 109-103



Seat Guides



\$3.80 ea.

Disc.

109-105 \$1.81 ea.

109-106 \$8.95 ea.

109-108 \$11.00 ea.

109-116 \$21.63 ea.

Invacare Front Seat Guide & Arm Socket **Black Plastic** 126-107

Disc.



Seat Guide & Arm Socket Black Plastic 126-122 Disc.



Drive Front Seat Guide & Arm Socket **Black Plastic** 126-128



Invacare H-Block w/Socket Cup **Black Plastic** 126-137 \$15.12 ea.



Invacare H-Block Rear **Seat Guide Black Plastic** 126-136 \$11.00 ea.



Drive Rear Seat Guide Black Plastic for Cirrus III & IV 126-129 Disc.



Drive Front Seat Saddle **Black Plastic** 126-131 \$21.33 ea.







Seat Guide Black Plastic 126-123 \$11.00 ea.

Drive Rear Seat Guide Black Plastic for Cirrus III & IV

> 126-130 Disc.





Drive Front Seat Rail Bracket for Vipers Black Plastic - New Style

126-134 Right, not shown \$21.33 ea. 126-135 Left, shown \$21.46 ea.



Drive Front Seat Rail Bracket for Vipers Chrome

126-132 Right, shown 126-133 Left, not shown \$21.33 ea.







126-150 MRI Seat Guide 126-151-L MRI Seat Guide with Arm Socket or 126-151-R

\$23.45 ea. \$26.52 ea.



Skirtguards

			ənii igu	arus	
Part #	Α	В	Color	Brand	Price
180-107	17-1/4"	6"	Chrome	Most Chairs	\$13.95 ea.
180-109	17-1/4"	6"	Chrome	Gendron	\$19.02 ea.
180-128	8-3/4"	6"	Chrome	Invacare	Disc.
180-129	9-3/4"	6"	Chrome	Invacare	Disc.
180-104	10-1/8"	6"	Chrome	Theradyne	Disc.
180-127	11"	4"	Chrome	Invacare	Disc.
180-132	11-3/8"	6"	Chrome	Theradyne	Disc.
180-111	12-1/4"	6"	Chrome	Invacare	Disc.
180-138	9"	4"	Chrome	Invacare	Disc.
180-123	9-7/8"	6"	Chrome	Invacare	Disc.
180-139	10"	5-1/2"	Chrome	Invacare	\$23.69 ea.
180-121	15-7/8"	6"	Chrome	Invacare	\$13.90 ea.
180-122	10"	6"	Chrome	Everest & Jennings	\$15.12 ea.
180-119	16-3/4"	6"	Chrome	Everest & Jennings	\$14.74 ea.
180-118	9-1/2"	6"	Chrome	Theradyne	Disc.
180-143	12-3/8"	6"	Chrome	Theradyne	Disc.
180-142	18-3/8"	6"	Chrome	Theradyne	Disc.
Top View A			Top View Top View	To	pp View A
Top View A B			e part you are looking ou can not find what y Call toll free 1-8	g for is not illustrated or you need, let us help!	p View _A



Invacare Black Steel

180-101

\$35.09 ea.



Invacare Black Steel

180-102

\$35.09 ea.



Invacare Black Plastic-Desk Length

180-114

Riaht

\$38.84 ea.

180-124

Left \$38.84 ea.



Invacare Black Plastic-Full Length

180-148

Right

\$38.84 ea.

180-149

\$38.84 ea. Left



Invacare Desk Black Plastic

181-101 181-102 Right \$46.38 ea. Left \$46.38 ea.

MRI Non-Magnetic Skirtguards





×0° MRI Stainless Steel, 6" High, for Removable Arms

Full, 19 3/8" Long \$53.01 ea. 180-161 Desk, 131/4" Long \$53.01 ea.

MRI Non-Magnetic Armrest Assembly

Complete Arm Assembly with Padded Armrest Choose Side: L(left) or R(right)

Choose Color: Burgundy (27) or Green (50)





Desk Length, Flip-Back, for 18" Wide Chairs 101-400-X-CL \$214.85 ea.

Full Length, Detachable Arm Assembly, for 18" to 20" Wide Chairs

101-401-X-CL \$209.31 ea.

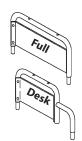
Desk Length, Detachable Arm Assembly, for 22" to 24" Wide Chairs

101-402-X-CL \$259.70 ea.

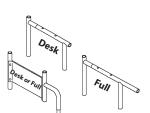
Desk Length, Detachable Arm Assembly, for 24" to 26" Wide Heavy Duty Chairs 101-403-X-CL \$298.43 ea.

Detachable Arms

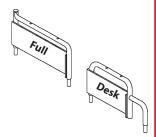
Standard Detachable Arms



Adjustable Height Detachable Arms



Wrap Around Detachable Arms



Everest & Jennings Arms

101-350	Full, L or R	\$37.78 ea.
102-150	Desk, Lt.	\$37.78 ea.
102-250	Desk, Rt.	\$37.78 ea.

Detachable Arms Travler, Traveler Recliner & Traveler XD

101-113 Full, R &L Disc. 102-113 Desk, R &L Disc.

Detachable Arms Vista IC

101-114 Full, R &L Disc. 102-114 Desk, R &L Disc.

Everest & Jennings Arms

101-151	Full, Lt.	\$55.24 ea.
101-251	Full, Rt.	\$55.24 ea.
102-151	Desk, Lt.	\$55.24 ea.
102-251	Desk, Rt.	\$55.24 ea.

Adjustable Height Detachable Arms Traveler, Traveler Recliner &

Traveler XD101-153 Full, R &L \$102.15 pr.
102-153 Desk, R &L Disc.

Adjustable Height Detachable Arms Vista IC

102-156 Desk, R &L Disc.

Everest & Jennings Arms

101-152	Full, Lt.	Disc.
101-252	Full, Rt.	Disc.
102-152	Desk, Lt.	Disc.
102-252	Desk, Rt.	Disc.

Invacare Conventional Arms



NOTE: There are many different types of detachable arms, please have the make, model and serial number when ordering detachable arms. We will help you find the arms you need. Call toll free **800-328-5343.**

Fixed Height Full Length Arm Assembly

1 101-156-CL	Right, Chrome	\$104.18 ea.
101-256-CL	Left, Chrome	\$104.18 ea.
101-158-CL	Right, Black	\$112.21 ea.
101-258-CL	Left, Black	\$112.21 ea.
101-157-CL	Flip Back Right, Black	\$102.01 ea.
101-257-CL	Flip Back Left, Black	\$102.01 ea.

Adjustable Height Full Length Arm Assembly

3	101-154-CL	Right, Black	\$125.50 ea.
	101-254-CL	Left, Black	\$125.50 ea.
	101-155-CL	Right, Chrome	Disc.
	101-255-CL	Left, Chrome	Disc.

Fixed Height Desk Length Arm Assembly

xed Height Desk Length Arm Assembly					
2 102-157-CL	Right, Chrome	\$103.23 ea.			
102-257-CL	Left, Chrome	\$103.23 ea.			
102-159-CL	Right, Black	\$100.14 ea.			
102-259-CL	Left, Black	\$100.14 ea.			
102-158-CL	Flip Back Right, Black	\$103.23 ea.			
102-258-CL	Flip Back Left, Black	\$103.23 ea.			

Adjustable Height Desk Length Arm Assembly

.uju	stable i leigile	Desir TellBrill	,,,,,,,,,,,,,,,,,,,,,,,,,,,,,,,,,,,,,,,
4	102-154-CL	Right, Black	\$104.28 ea.
	102-254-CL	Left, Black	\$104.28 ea.
	102-155-CL	Right, Chrome	\$175.58 ea.
	102-255-CL	Left, Chrome	\$175.58 ea.



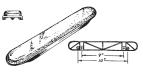
Plastic Armrests



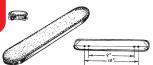
Full Length 9" Hole Spacing Theradyne, E&J 170-044 \$4.34 ea.

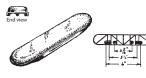


Full Length Beige 10" Hole Spacing 170-096 \$4.34 ea.



Full Length Blue, Grey, Cocoa or Black 9" & 10" Hole Spacing Theradyne, E&J, Invacare, Colson 171-0CL \$7.99 ea.





Full Length Desk Length Blue, Grey, Cocoa, Black

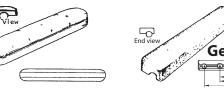
3-5/16", 5-1/2" & 6" Hole Spacing Universal 172-1CL \$7.92 ea.

Desk Length

Blue, Grey, Black or Beige 3-5/16" & 5-1/2" **Hole Spacing** Universal 172-2CL \$8.42 ea.

Blue, Beige, Black, or Grey 9" & 10" Hole Spacing, 2 piece, Theradyne, E&J, Invacare, Colson 171-1CL Disc.

Padded Armrests



full armres Most

Full and Desk Length

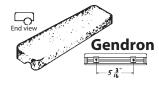
Colors: Black Only 3-1/2" & 6 -7/8" Hole Spacing 173-346 Full Length \$15.55 ea. 174-346 Desk Length \$14.50 ea.

Full Length

Grey, Black, Brown & Burgundy 4-1/2", 8" & 11-3/8" Hole Spacing 174-2CL Disc.

Full Length

Colors: See Below 9" & 10" Hole Spacing Universal, Black Base 173-4CL \$10.11 ea.



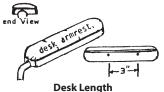
Desk Length

Grey, Black, Brown & Burgundy 5-3/16" Hole Spacing 173-1CL Disc.



Desk Length

Colors: See Below 3-5/16" & 5-1/2" Hole Spacing Universal, Black Base 174-4CL \$10.11 ea.



Colors: Limited please call for availablity.

3" Hole Spacing Theradyne

Limited Quantities and Colors Availabe

174-1CL Disc.

Colors for Padded Armrests Above: 67 Dark Blue, 68 Royal Blue, 83 Nutmeg, 82 Camel, 23 Mauve, 27 Burgundy, 54 Cactus, 57 Jade, 46 Black or 44 Grey

Attention!

All Armrests come with attaching hardware. If you would like to purchase extra hardware see the next page for the armrest hardware kits. If you can not find the armrest you are looking for please give us a call toll free 800-328-5343 and we will be happy to assist you.

MRI Non-Magnetic Armrests Armrest Hardware Kits



Desk Length Armrest

Padded with Brass Inserts for MRI Wheelchairs 27-Burgundy or 50-Green 3-5/16" Hole Spacing 179-2CL \$40.39 ea.

Full Length Armrest

Padded with Brass Inserts for MRI Wheelchairs 27-Burgundy or 50-Green 9" Hole Spacing 179-1CL \$40.39 ea.

Armrest Screws **Invacare Chairs**

10/32" x 1-1/4" Phillips Pan Head

> 178-102 \$.26 ea. **E&J Chairs**

10/32" x 1-1/4" Phillips **Oval Head**

178-103 \$.26 ea.

Geri-Chairs

10/24" x 1-1/4" Phillips Pan Head 178-101 \$.26 ea.



Hardware Kit Invacare

50 ea. 178-102 178-201 \$7.80 set

E&J

50 ea. 178-103 178-202 \$8.54 set

Geri-Chair 30 ea. 178-101 178-200 \$7.80 set

> Large Hardware Kit 50 ea. 178-102 50 ea. 178-103

20 ea. 178-101

178-203

\$17.49 set

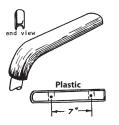


Full Length Armrest

13-3/4" **Black Only** 2" | 6-13/16" | 8-15/16" | 10" **Hole Spacing** 175-346 \$15.40 ea.

Desk Length Armrest

10-1/4" Black Only 3-5/16" | 5-1/2" | 6-15/16" **Hole Spacing** 175-246 \$15.40 ea.



Full Length Armrest

Black or White 7" Hole Spacing Lumex, Temco Geri-Chair 176-0CL \$5.51 ea.



Armrest/Skirt for Lumex

565G. 565PG & 565WG Models

7" | 7-5/8" | 7" Hole Spacing

307-168 Left \$74.58 ea. 307-169 Right \$74.58 ea.

Specify color from page 69

Armrest for Lumex

573/574 Models 7-1/2" | 7-15/16" | 7-1/2" Hole Spacing 299-901-CL \$27.79 ea.

Specify color from page 69

All Armrests come with attaching hardware. If you would like to purchase extra hardware see above for the armrest hardware kits. If you can not find the armrest you are looking for please give us a call toll free 800-328-5343 and we will be happy to assist you.

Arm Trough



Available in two standard lengths Desk Arms 9"x5"x5" Full Arms 12"x5"x5" Special sizes available upon request

Armrest Pads \$69.97 ea. Full Arm 194-8CL Desk Arm 194-7CL

Specify color from page 69

Wrap Around Armrest Pads



Made with, 11/2" foam, 2" velcro, and ties for attaching to arms. Aids in positioning of the patient.

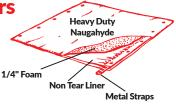
Armrest Pads \$56.65 ea. Full Arm 194-5CL Desk Arm 194-6CL

Specify color from page 69



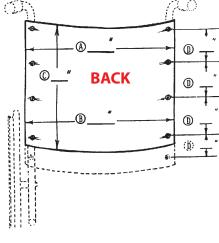
Upholstery Colors

- 67 Regal (Dk. Blue)
- 68 Royal Blue (Med. Blue)
- 83 Nutmeg (Brown Orange)
- 82 Camel (Med. Brown)
- 27 Burgundy (Dk. Red)
- 96 Beige (Off White)
- 54 Cactus (Med. Green)
- 46 Black
- 48 Black Nylon
- 44 Grey



Custom Size Upholstery

See Page 69 for Colors

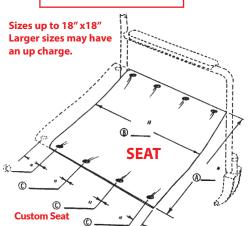


Non-Returnable Flat (only) Type Seat \$29.95 ea. Over 22" \$36.95 ea.

\$29.95 ea. \$36.95 ea.

Back

Over 22"



Custom Back

- 1. Fill in all dimensions on drawing
- 3. Number of Holes:
- 4. Specify Standard, Pouch or Zipper Back

(Circle Choice)

- 5. Brand of Chair:
- 6. Qty.
- 7. Fax or call in information Fax 218-829-9744 Toll Free 800-328-5343
- 2. Color:
- 3. Number of Holes:
- 4. Brand of Chair:
- 5. Qty.
- 6. Fax or call in information Fax 218-829-9744 Toll Free 800-328-5343

1. Fill in all dimensions on drawing

Visit Our Website www.ocelco.com For A Fillable Custom Upholstery Form

NOTE: Custom Size Upholstery is not returnable, so please double check your measurements. If you need any help on how to measure your upholstery please call and we will be happy to assist you.



Can't find what you're looking for? Let us make it for you!

Ocelco has its own in house Wood Shop and Custom Upholstery Shop. Let us know what you need and we will make it for you. Special size wheelchair upholstery, custom cushions (see page 56-57), adaptive seating, or whatever you may need. Let Ocelco make it to your specifications. We're here to help, please do not hesitate to call us so we can make your special request for you.

Remember "We're The Friendly People"

Upholstery

- 1) Always measure from center of hole to center of hole
- 2) When measuring holes on the back, measure from the top of the back to the bottom of the back.
- 3) When measuring holes on the seat, measure from the front of the seat to the back of the seat.
- 4) When measuring the width of the back upholstery, measure the width at the top of the back and the bottom of the back. Some chairs have backs that flare, smaller at the bottom and larger at the top.

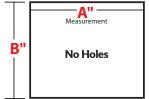
ADDITIONAL INFORMATION

Please fill in a color code where you see "CL" in the part number.

Color codes can be found in the middle of this page, color swatches may be found inside the back cover. Ocelco Inc. has designed a ruler set SKU: 510-127 that will help you measure your upholstery quickly and accurately. Our customer service department is ready to help you with your upholstery questions.

Call us at 1-800-328-5343.

Seat Upholstery

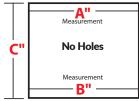


Front of Seat

Pricing

Туре	Flat
Seat Back	\$29.95 ea. \$29.95 ea.
Туре	Embossed
Type Seat Back	Embossed \$36.95 ea. \$36.95 ea.

Back Upholstery



Seat Upholstery with NO Holes

Part#	A"	B"	Description
137-0CL	16"	16"	Flat Seat Upholstery
186-9CL	16"	16"	Embossed Seat Uph
137-1CL	18"	16"	Flat Seat Upholstery
137-7CL	18"	16"	Embossed Seat Uph
137-2CL	18"	17"	Flat Seat Upholstery
131-8CL	20"	16"	Flat Seat Upholstery
137-8CL	20"	16"	Embossed Seat Uph

Back Upholstery with NO Holes

Part #	A"	B"	C"	Description
136-0CL	16"	16"	18"	Flat Back Upholstery
136-1CL	17"	16"	18"	Flat Back Upholstery
136-2CL	18"	16"	18"	Flat Back Upholstery
136-3CL	18"	18"	18"	Flat Back Upholstery
137-3CL	18"	18"	18"	Embossed Back Uph
136-4CL	19"	18"	18"	Flat Back Upholstery
137-4CL	19"	18"	18"	Embossed Back Uph
136-5CL	20"	18"	18"	Flat Back Upholstery
137-5CL	20"	18"	18"	Embossed Back Uph
136-6CL	20"	20"	18"	Flat Back Upholstery
136-7CL	21"	20"	18"	Flat Back Upholstery
136-8CL	18"	18"	24"	Flat Back Upholstery

Upholstery Attaching Hardware



\$.36 ea.



Uph. Screw 138-100 \$.36 ea.



Uph. Grommet 138-103 \$.38 ea.



Uph. Strip Screw Use when 138-100 has striped out. 138-104

\$.36 ea.



Closing Strap 139-1CL \$8.96 ea.

Uph. Hardware Set Set Includes:

50 ea. 138-100 20 ea. 138-101 20 ea. 138-102 100 ea. 138-103 20 ea. 138-104 138-020 \$28.67 set



Attention!

All Upholstery come with attaching hardware. If you would like to purchase extra hardware some examples of what is available is shown here. If you can not find the upholstery you are looking for please give us a call toll free 800-328-5343 and we will be happy to assist you.



E&J Style Fits

Everest & Jennings, New Theradyne, C.U.R.E. Galaxy, Hollywood, Tomac, Tuffcare, Smith & Davis, Gemini, Lazer, Hoyer, Lumex

Seats

Back Upholstery Top 5-1/2" Attaching Hardware Included with All Upholstery 5-1/2"

Seat Upholstery 2" 0 Front 0 4" 0 0 4" **Attaching Hardware** Depth Included with All Upholstery 0 4" Width 0

Backs		
Flat	Embossed	Width
132-1CL	184-1CL	16"
132-2CL	135-5CL	18"
132-7CL	184-2CL	20"
184-3CL	184-4CL	22"
184-5CL	184-6CL	24"

- -P Back With Pouch Add (flat only) \$14.00 ea.
- -Z Back With Zipper Add (flat only) \$30.00 ea.

Upholstery Pricing (16" to 20" Wide)

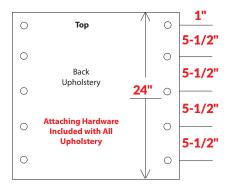
Туре	Flat	Embossed
Seat	\$29.95 ea.	\$36.95 ea.
Back	\$29.95 ea.	\$36.95 ea.

Flat **Embossed** Width Depth 133-1CL 185-2CL 16" 16" 133-2CL 135-6CL 18" 16" 133-3CL 20" 185-3CL 16" 22" 185-4CL 185-5CL 16" 16" 185-6CL 185-7CL 24" 16" 17" 185-8CL N/A 133-4CL N/A 18" 17" 17" 186-1CL N/A 20" 22" 139-8CI N/A 18" 139-9CL N/A 24" 18"

Upholstery Pricing (22" to 24" Wide)

Туре	Flat	Embossed
Seat	\$36.95 ea.	\$43.95 ea.
Back	\$36.95 ea.	\$43.95 ea.

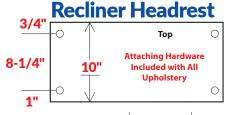
E&J Recliner Upholstery Seats - same as standard **E&J Seats**



Backs		
Flat	Embossed	Width
184-7CL	N/A	16"
132-8CL	N/A	18"
185-0CL	N/A	20"
	1	

Flat \$38.95 ea. **Embossed** \$42.95 ea.

See Page 69 for Colors

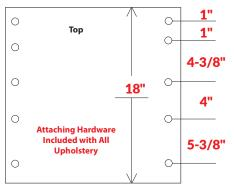


187-710-CL	Embossed	16" wide	\$22.50 ea.
187-711-CL	Embossed	18" wide	Disc.
187-712-CL	Embossed	20" wide	Disc.
187-713-CL	Flat	18" wide	\$16.87 ea.

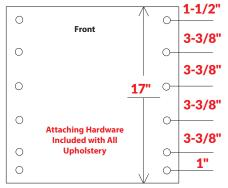


E&J Traveler HD 20", 22" & 24" Upholstery

Back Upholstery



Seat Upholstery



5 Hole pattern omits the back hole while the seat depth remains the same.

Backs - 18" Height

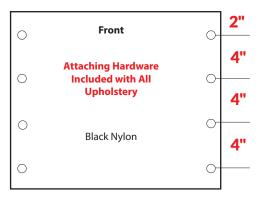
P/N	Width	Price
187-703-CL	20"	\$29.95 ea.
187-704-CL	22"	\$36.95 ea.
187-705-CI	24"	\$36.95 ea.

Seats - 17" Depth

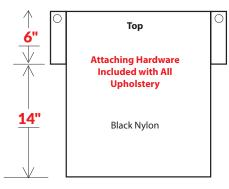
P/N	Width	Holes	Price
187-706-CL	20"	5	\$29.95 ea.
187-707-CL	22"	6	\$36.95 ea.
187-708-CL	24"	6	\$36.95 ea.

E&J Metro Upholstery

Seat Upholstery



Back Upholstery



Seats - 16" Depth

P/N	Width	Price
187-714-48	16"	\$54.95 ea.
187-715-48	18"	\$54.00 ea.
187-716-48	20"	\$54.00 ea.

Backs - 20" Height

P/N	Width	Price
187-717-48	16"	\$54.00 ea.
187-718-48	18"	\$43.95 ea.
187-719-48	20"	\$43.95 ea.

Mobile Stair Lifts

Genesis Mobile Stairlifts are designed to help transport riders up and down stairs safely and efficiently. They are lightweight and portable for use in many different settings.

Price: \$4,205.49





Invacare Style Fits Invacare, Old Theradyne, Drive, Colson, Futuro, Medline, Rolls, Metal Matic, Mobilaid, Will Ross, Sunmark

Back Upholstery Seat Upholstery Top Width 3/4" 2" 5-1/2" 3-5/8" 0 \bigcirc \bigcirc **Attaching Hardware** Attaching Hardware Included with All 5" Included with All 3-5/8" 18" 16" Upholstery Upholstery \bigcirc 0 0 4-3/4" 4-3/4" 0 \bigcirc 0 **Bottom Width**

		Тор	Bottom
Flat	Embossed	Width	Width
130-1CL	182-0CL	16"	16"
134-7CL	182-1CL	17"	16"
134-8CL	N/A	18"	16"
130-2CL	135-1CL	18"	18"
134-2CL	135-2CL	19"	18"
130-3CL	N/A	20"	18"
134-5CL	182-3CL	20"	20"
134-6CL	182-4CL	21"	20"
182-5CL	182-6CL	23"	22"
182-7CL	182-8CL	25"	24"

- Back With Pouch (flat only) Add \$13.00 ea.
- Back With Zipper (flat only) Add \$29.00 ea. -Z

See Page 69 for Colors

Flat	Embossed	Width
131-1CL	182-9CL	16"
131-2CL	135-4CL	18"
131-3CL	183-0CL	20"
183-3CL	183-4CL	22"
183-7CL	N/A	24"

Upholstery Pricing (16" to 20" Wide)

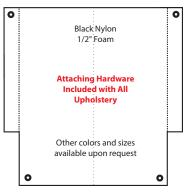
Туре	Flat	Embossed
Seat	\$29.95 ea.	\$31.95 ea.
Back	\$29.95 ea.	\$31.95 ea.

Upholstery Pricing (22" to 24" Wide)

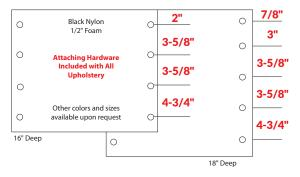
Туре	Flat	Embossed
Seat	\$36.95 ea.	\$43.95 ea.
Back	\$36.95 ea.	\$43.95 ea.

Invacare 9000/SX5 Series Upholstery

Wrap Around Back



Seat



Wrap Around Back

186-448	16" Wide Chair	\$43.95 ea.
186-348	18" Wide Chair	\$43.95 ea.
187-848	20" Wide Chair	\$43.95 ea.

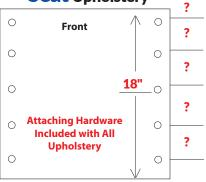
Seat - 16" Deep

131-1CL	16" Wide Chair	\$29.95 ea.
131-2CL	18" Wide Chair	\$29.95 ea.

Seat - 18" Deep

186-5CL	18" Wide Chair	\$36.95 ea.
186-6CL	20" Wide Chair	\$36.95 ea.
186-7CL	22" Wide Chair	\$36.95 ea.

Invacare Tracer IV Seat **Seat Upholstery**



Upholstery Pricing (16" to 20" Wide)

Туре	Flat	Embossed
Seat	\$29.95 ea.	\$36.95 ea.
Back	\$29.95 ea.	\$36.95 ea.

Upholstery Pricing (22" to 24" Wide)

Туре	Flat	Embossed
Seat	\$36.95 ea.	\$43.95 ea.
Back	\$36.95 ea.	\$43.95 ea.

Before Oct 2003 Invacare Tracer IV Seat Uph. Hole spacing Front to Back (5 hole seat)

1-3/4" to 3-5/8" to 3-5/8" to 4-3/4" to 3-1/2" Seat Depth 18"

Flat	Width
183-1CL-01	20"
183-5CL-01	22"
183-9CL-01	24"

Hole spacing Front to Back (5 hole seat) 2" to 3-5/8" to 3-5/8" to 4-3/4" to 3-3/8" Seat Depth 18"

nbossed	Embossed Wid	th
3-2CL-04	183-2CL-04 20"	
3-6CL-04	183-6CL-04 22"	
4-0CL-04	184-0CL-04 24"	
3-6CL-04	183-6CL-04 22"	

After Oct 2003 Invacare Tracer IV Seat Uph. Hole spacing Front to Back (5 hole seat)

1½" to 3½" to 3½" to 4¾" to 3½" Seat Depth 18"

Width Flat 20" 183-1CL-02 22" 183-5CL-02 183-9CL-02 24"

After Oct 2003 Invacare Tracer IV Seat Uph. Hole spacing Front to Back (5 hole seat)

1" to 3-1/8" to 3-5/8" to 3-5/8" to 4-3/4" Seat Depth 18"

Flat	Embossed	Width
183-1CL-03	183-2CL-03	20"
183-5CL-03	183-6CL-03	22"
183-9CL-03	184-0CL-03	24"

Bariatric upholstery is made with non-magnetic components to be used on MRI compatible wheelchairs.

Backs

Embossed	Width	Price
188-2CL	24"	\$298.70 ea.
188-4CI	26"	\$298.70 ea

S

Solid Seats			
Embossed	Width	Depth	Price
188-3CL	24"	18"	\$526.33 ea.
188-5CL	26"	18"	\$526.33 ea.

Invacare 9000/SX5 Series Upholstery

Back Upholstery 1" 0 Top 5-3/8" 0 5" 26" Attaching Hardware 4-3/8" Included with All Upholstery 0 4" 0 3-1/2" 0 Width Flat **Embossed** 188-714-CL 188-614-CI 14" 188-616-CI 188-716-CL 16' 188-618-CL 188-718-CL 18" 188-620-CL 188-720-CL 20" 22" 188-622-CL 188-722-CL Upholstery Pricing (14" to 22" Wide)

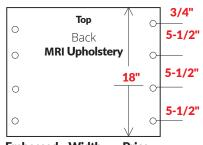
MRI Wheelchairs Non-Magnetic Upholstery

\$36.95 ea

Flat

Back

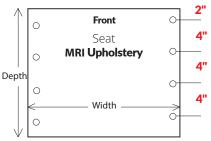
Upholstery is made with non-magnetic components to be used on MRI compatible wheelchairs.



Embossed

\$61.95 ea.

Embossed	Width	Price
187-0CL	18"	\$192.61 ea.
134-3CL	20"	\$261.62 ea.
187-2CL	22"	\$269.86 ea.
188-0CL	24"	\$298.70 ea.



Embossed	Width	Depth
134-0CL	18"	16"
134-4CL	20"	16"
134-1CL	22"	18"
188-1CL	24"	18"

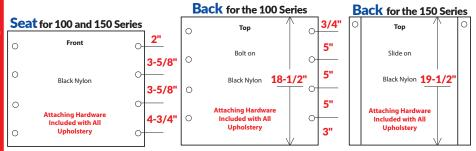
\$146.26 ea. \$216.30 ea. \$215.27 ea. \$238.96 ea.

Price



Quickie Upholstery

Breezy 100 and 150 Series

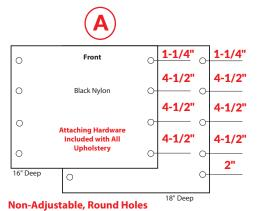


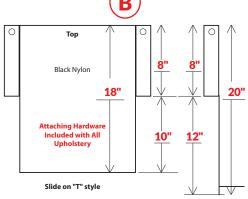
Seats		Backs		Backs	
P/N	Width Price	P/N	Width Price	P/N	Width Price
131-148	16" Disc.	187-723-48	16" \$44.00 ea.	187-726-48	16" Disc.
131-248	18" Disc.	187-724-48	18" \$44.00 ea.	187-727-48	18" \$36.95 ea.
131-348	20" Disc.	187-725-48	20" \$54.00 ea.	187-728-48	20" Disc.

Breezy 500, 510 and 600 Series

Seat for 500, 510 and 600 Series 500 Series Seats are only 16" Deep

Back for 500, 510 and 600 Series





Spate

	ocats			
	P/N	Width	Depth	Price
_	187-729-48	16"	16"	\$29.95 ea.
	187-730-48	16"	18"	\$54.00 ea.
(\mathbf{A})	187-731-48	18"	16"	\$29.95 ea.
	187-732-48	18"	18"	\$54.00 ea.
	187-733-48	20"	16"	\$54.00 ea.
	187-734-48	20"	18"	\$29.95 ea.

	Backs		acturers cations	Finishe	d Specs	
	P/N	Width	Height	Width	Height	Price
_	187-735-48	16"	17"	17"	18"	\$38.95 ea.
	187-736-48	16"	19"	17"	20"	\$36.95 ea.
(\mathbf{B})	187-737-48	18"	17"	19"	18"	\$54.00 ea.
	187-738-48	18"	19"	19"	20"	Disc.
	187-739-48	20"	17"	21"	18"	\$54.00 ea.
	187-740-48	20"	19"	21"	20"	Disc.

Upholstery/Armrest Set

Set Includes:

Flat Unholstery Sets

1 ea. Wheelchair Upholstery Seat

1 ea. Wheelchair Upholstery Std. Back

2 ea. Padded Desk or Full Length Armrests

All Attaching Hardware for Upholstery and Armrests

Find the set that meets your needs bellow. If you need help finding the set you need, please give us a call toll free 800-328-5343 and we will be happy to help you.

Sets With Desk Length Arms

Sets With Full Length Arms

Flat Unholstery Sets

riat Opnoistery Sets		riat Opnoistery Sets	
Everest & Jennings Sets	Price	Everest & Jennings Sets	Price
139-4CL Narrow Adult 16" Set	\$64.25 ea.	139-6CL Narrow Adult 16" Set	\$64.25 ea.
139-5CL Adult 18" Set	\$64.25 ea.	139-7CL Adult 18" Set	\$64.25 ea.
133-5CL Adult 20" Set	\$63.25 ea.	133-6CL Adult 20" Set	\$63.25 ea.
Invacare Sets		Invacare Sets	
138-2CL N. A. 16" with Std. Back Set	\$64.25 ea.	138-6CL N. A. 16" with Std. Back Set	\$64.25 ea.
131-0CL Adult 16" with 1" Flare Back Set	\$63.25 ea.	132-0CL Adult 16" with 1" Flare Back Set	\$63.25 ea.
131-9CL Adult 16" with 2" Flare Back Set	\$63.25 ea.	132-9CL Adult 16" with 2" Flare Back Set	\$63.25 ea.
138-3CL Adult 18" with Std. Back Set	\$64.25 ea.	138-7CL Adult 18" with Std. Back Set	\$64.25 ea.
138-4CL Adult 18" with 1" Flare Back Set	\$64.25 ea.	138-8CL Adult 18" with 1" Flare Back Set	\$64.25 ea.
138-5CL Adult 18" with 2" Flare Back Set	\$64.25 ea.	138-9CL Adult 18" with 2" Flare Back Set	\$64.25 ea.
131-4CL Adult 20" with Std. Back Set	\$63.25 ea.	131-5CL Adult 20" with Std. Back Set	\$63.25 ea.
131-6CL Adult 20" with 1" Flare Back Set	\$63.25 ea.	131-7CL Adult 20" with 1" Flare Back Set	\$63.25 ea.
Embossed Upholstery Sets		Embossed Upholstery Sets	
Everest & Jennings Sets		Everest & Jennings Sets	
133-0CL Adult 18" Set	\$77.95 ea.	135-0CL Adult 18" Set	\$77.95 ea.
Invacare Sets		Invacare Sets	
133-7CL Adult 18" with Std. Back Set	\$77.95 ea.	135-7CL Adult 18" with Std. Back Set	\$77.95 ea.
133-8CL Adult 18" with 1" Flare Back Set	\$77.95 ea.	135-8CL Adult 18" with 1" Flare Back Set	\$77.95 ea.
133-9CL Adult 18" with 2" Flare Back Set	\$77.95 ea.	135-9CL Adult 18" with 2" Flare Back Set	Disc.

Upholstery Colors

67 Regal (Dk. Blue) 68 Royal Blue (Med. Blue) 96 Beige (Off White)

64 Avalon (Lt. Blue)

83 Nutmeg (Brown Orange)

82 Camel (Med. Brown)

27 Burgundy (Dk. Red)

54 Cactus (Med. Green)

46 Black

48 Black Nylon

44 Grev

Quickie Breezy 500, 510 and 600 Series

Black Nylon - Full Length Armrests 20" Tall Back

P/N	Width	Depth	Price
187-741-48	16"	16"	\$81.00 Set
187-742-48	18"	16"	\$81.00 Set

Black Nylon - Desk Length Armrests 20" Tall Back

P/N	Width	Depth	Price	
187-743-48	16"	16"	\$81.00 Set	_
187-744-48	18"	16"	\$81.00 Set	



Invacare Most Common Brakes

Chrome Finish



\$19.22 ea. 151-111-SD

For Detachable Arm Chair Left or Right, Specify \$15.47 ea. 151-121-SD

















If the part you are looking for is not illustrated or you can not find what you need, let us help! Call toll free 1-800-328-5343









	Part#	Finish	Arm Style	Locking	Price
Α	151-461-SD	Chrome	Detach Arm	Push To Lock	\$46.38 ea.
В	151-311-SD	Chrome	Fixed Arm	Push To Lock	\$22.39 ea.
С	151-021-SD	Chrome	Detach Arm	Push To Lock	\$23.59 ea.
	151-463-SD	Chrome	Detach Arm	Pull To Lock	Disc
D	151-401-SD	Chrome	Fixed Arm	Pull To Lock	Disc.
E	151-411-SD	Chrome	Fixed Arm	Push To Lock	\$101.29 ea.
	151-413-SD	Chrome	Detach Arm	Push To Lock	\$65.81 ea.
F	151-415-SD	Chrome	Fixed Arm	Pull To Lock	Disc.
	151-417-SD	Chrome	Detach Arm	Pull To Lock	Disc.
G	151-111-SD	Chrome	Fixed Arm	Push To Lock	\$19.22 ea.
	151-431-SD	Black	Fixed Arm	Push To Lock	\$70.20 ea.
	151-433-SD	Chrome	Detach Arm	Push To Lock	\$42.06 ea.
	151-435-SD	Black	Detach Arm	Push To Lock	\$70.20 ea.
Н	151-441-SD	Chrome	Fixed Arm	Pull To Lock	\$67.14 ea.
	151-443-SD	Black	Fixed Arm	Pull To Lock	\$70.20 ea.
	151-445-SD	Chrome	Detach Arm	Pull To Lock	\$42.06 ea.
	151-447-SD	Black	Detach Arm	Pull To Lock	\$70.20 ea.
	151-451-SD	Chrome	Detach Arm	Pull To Lock	Disc.
J	151-134-SD	Chrome	Det. Flip Back Arm	Push To Lock	\$49.48 ea.
K	151-136-SD	Chrome	Det. Flip Back Arm	Pull To Lock	\$46.53 ea.
L	151-138-SD	Chrome	Recliner		\$65.81 ea.
М	151-130-SD	Black	Hemi, Disk	Pull To Lock	Disc.
	151-132-SD	Black	Standard, Disk	Push To Lock	Disc.

Universal Wheelchair Brake Extensions A

Features:

Available in three lengths Available in two slot sizes Available with or without elastic cord

Elastic Cord

The elastic cord connects the extension to the brake. This helps to hold the extension on the brake.



A. Without Elastic Cord

6" Extension with 1/8" Slot Size 6" Extension with 3/16" Slot Size 8" Extension with 1/8" Slot Size 8" Extension with 3/16" Slot Size 10" Extension with 1/8" Slot Size 10" Extension with 3/16" Slot Size

B. With Elastic Cord

6" Extension with 1/8" Slot Size
6" Extension with 3/16" Slot Size
8" Extension with 1/8" Slot Size
8" Extension with 3/16" Slot Size
10" Extension with 3/16" Slot Size
10" Extension with 3/16" Slot Size

154-108 154-111 154-107 154-110 154-106

\$6.19

154-102

154-105

154-101

154-104

154-100

154-103

\$10.59

More Products Available At

Quickie Wheelchair Brake Extensions



Brake Extension \$41.53 pr. 6" Extension 154-200

Universal Strap Mount Brake

Strap 159-100 \$5.59 ea. Comes with attaching hardware

Right 153-001-R Left 153-001-L Disc.

Universal Strap Mount Brake



Set Includes:

1 ea. 153-001-R Right Brake 1 ea. 153-001-L Left Brake 2 ea. Mounting Straps All attaching hardware

153-010 Disc.

Medline

Vertical Bolt for K4 (shown)

151-001 Disc. **Horizontal Bolt**

(not shown) 151-002 \$37.87 pr.



Everest & Jennings



Strap Mount

Bar Mount \$15.73 ea. Fixed Arm, Right 150-011-R Fixed Arm, Left 150-011-L Detach Arm, Right 150-021-R Detach Arm, Left 150-021-L Strap Mount \$19.73 ea. Right 150-111-R

Bar Mount

MRI Non-Magnetic Wheelchair Brake



made with non-magnetic components to be used on MRI compatible wheelchairs

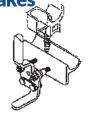
150-031-L Right 150-031-R \$76.79 ea.

Quickie Brakes

Left



Left 153-201-L Right 153-201-R \$30.20 ea.



150-111-L

Breezy 500/510/2/600 Push-To-Lock 153-203

Left 153-001-L Right 153-001-R Disc.



Left 153-101-L 153-101-R Right \$46.12 ea.

Gendron

\$99.75 pr.



152-001-R Right 152-001-L Left Disc.



152-101-R Right 152-101-L Left



152-201-R Right 152-201-L Left \$15.59 ea.

Wheel Lock Shoe Spacer



Includes hardware

154-114 1-45/64" Long \$28.82 ea. 154-115 2-7/16" Long \$25.07 ea.

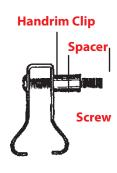




Specify Left or Right when Ordering Brakes (determine left or right when sitting in chair)

-P		Tright when Ordering Drakes (determine left of the	The Wilein Sittle	ig iii ciidii)
	Part #	Fits Wheelchairs	Arm Style	Price
Α	151-129-SD	Winnie	Fixed Arm	\$24.22 ea.
В	151-124-SD	Winnie & Sentra HD	Detach Arm	\$23.22 ea.
С	151-123-SD	Sentra EC (side mount)	Detach Arm	\$20.17 ea.
D	151-125-SD	Sentra Plus, Cirrus III & Astaire	Detach Arm	\$20.15 ea.
Ε	151-126-SD	Cirrus IV	Detach Arm	Disc.
F	151-127-SD	Viper & Viper Plus (top mount)	Slope Arm	\$20.17 ea.
G	151-110-SD	Silver Sport I, Silver Sport II & Cruiser III	Detach Arm	\$21.24 ea.
Н	151-140-SD	Sentra EC (side mount)	Fixed Arm	\$20.17 ea.
ı	151-142-SD	Sentra HD EC Extra Wide (top mount)	Detach Arm	\$21.33 ea.
J	151-144-SD	Sentra 26", 28" & 30" Wide Chairs (side mount)	Detach Arm	\$20.98 ea.
K	151-146-SD	Winnie (side mount)	Detach Arm	\$24.39 ea.
L	151-148-SD	Winnie (side mount)	Fixed Arm	\$22.49 ea.
М	151-150-SD	Winnie II (top mount) Extended Back	Fixed Arm	Disc.
N	151-152-SD	Viper (non-slope arms, top mount) Not 12" or 14" chairs	Flip Back Arm	\$21.33 ea
0	151-154-SD	Viper (non-slope arms, top mount) ONLY 12" or 14" chairs	Flip Back Arm	\$23.69 ea.
P	151-156-SD	Viper & Viper Plus Recliner (top mount)	Detach Arm	\$21.33 ea.
Q	151-158-SD	Cirrus III (side mount)	Flip Back Arm	Disc.
R	151-160-SD	Cougar (side mount)	Detach Arm	\$24.22 ea.
S	151-162-SD	Silver Sport Recliners (side mount)	Detach Arm	\$21.44 ea.
Т	151-164-SD	Blue Streak	Detach Arm	\$33.64 ea.

Spacers - Screws - Clips



V	/hite Nylon S	pacers	Aluminum Spacers			
Size	Part#	Price	Size	Part #	Price	
1/2"	166-311	\$.61 ea.	1/2"	166-301	\$.56 ea.	
5/8"	166-312	\$.41 ea.	5/8"	166-302	\$.56 ea.	
3/4"	166-313	\$.41 ea.	3/4"	166-303	\$.56 ea.	
7/8"	166-314	\$.41 ea.	7/8"	166-304	\$.56 ea.	
1"	166-315	\$.41 ea.	1"	166-305	\$.69 ea.	

Screws

Size	Part #	Price
1-3/8"	166-306	\$.26 ea.
1-1/2"	166-307	\$.26 ea.
1-3/4"	166-309	\$.26 ea.
1-7/8"	166-310	\$.26 ea.

MRI Non-Magnetic Wheelchair Spacers - Screws - Clips

MRI Non-Magnetic Hand Rim Screws and Spacers

2" Screws, 3/4" Spacers 8 screws, 8 spacers 166-319 \$53.01 ea. Universal Handrim Clip 166-300 \$3.29 ea.



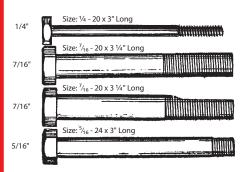
Can't find what you're looking for? Let us make it for you!

Ocelco has its own in house Wood Shop and Custom Upholstery Shop. Let us know what you need and we will make it for you. Special size wheelchair upholstery, custom cushions (see page 56-57), adaptive seating, or whatever you may need. Let Ocelco make it to your specifications. We're here to help, please do not hesitate to call us so we can make your special request for you.

Remember "We're The Friendly People"

Visit our online store at www.WheelchairParts.com or www.ocelco.com for many more products and choices





American 8" Wheel Axle

164-000 \$.65 ea.

Theradyne Old Style

164-170 \$1.50 ea.

Invacare Shaved Axle

164-181 \$1.75 ea.

E&J 8" Wheel & Cross Brace

164-480 \$1.66 ea.



for 1/4" 164-507 \$.69 ea.



Lock Nut for 7/16" 164-500 \$.25 ea.




Drive

Front Axle

164-100 \$20.66 ea.

Lock Nut for 5/16" 164-506 \$.26 ea.

Quick Release Axles



1/2" x 4-3/4"

1/2" x 5"

Size: 5" long x 12mm

Size: 3" long x 8mm

Drive/Medline Rear Axel & Nut for 24" Wheels 164-101 \$10.07 ea.

Everest & Jennings 24" Wheel Axles and Nuts

164-405

164-406

*Common to Invacare



Length 4-1/4" 164-130 Disc. \$6.63 Set

164-160 **Nuts Included with E&J Axles**

Length

4-1/4" 164-340 \$7.69 ea. 164-360 \$6.80 ea.



Disc.

Disc.

24" Wheel Standard Axles

All Standard Axles Run Every 1/4" From 3-3/4" To 5" Length



3-3/4" 164-111 \$1.06 ea. 4" 164-121 \$1.06 ea. 4-1/4" 164-131 \$1.95 ea. 4-1/2" 164-141 \$3.83 ea.

164-151 \$1.58 ea. 164-161 \$2.81 ea.

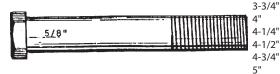
Standard Lock Nut Nut

164-501 164-500 \$.26 ea. \$.25 ea.



3-3/4" 164-211 \$1.62 ea. 164-221 \$2.37 ea. 4-1/4" 164-231 \$3.29 ea. 4-1/2" 164-241 \$4.75 ea. \$2.84 ea. 4-3/4" 164-251

164-502 164-503 \$.26 ea. \$.89 ea.



164-311 \$2.45 ea. 164-321 \$4.39 ea. 164-331 \$2.06 ea. 164-341 \$2.44 ea. 164-351 \$3.17 ea.

164-361 \$3.17 ea.

164-261 \$2.17 ea.

164-504

\$.42 ea.



\$1.28 ea.

Note: Measure the shaft only on the axles above, **DO NOT** include the head.

5"

MRI Non-Magnetic Axles for MRI Wheelchairs

Axle and Nut for 8" Front Wheel

fits MRI Wheelchairs Axle Size: 5/16" x 3-3/4" Long



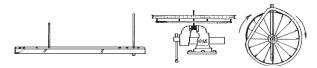
Axle and Nut for 24" Rear Wheel Axle Size: 7/16" x 5" Long fits 18" to 20" MRI Wheelchairs

164-491 \$59.34 ea. Axle Size: 5/8" x 5" Long fits 22" to 26" MRI Wheelchairs

164-492 \$143.53 ea.



24", 22" & 8" Vice Tire Setter



This tool makes it easy to put on Snap-On Tires that almost seem impossible to put on by hand.

510-102 \$63.47

Valve Caps



Plastic 510-151 \$.67 ea.

Rim Strips

Simple to use, rim strips stretch to securely fit around your rims and protect your tubes from spoke heads.

Rim Strip

163-122	\$1.62 ea.
163-124	\$1.62 ea.
163-123	\$1.62 ea.
163-100	\$1.39 ea.
163-001	\$1.39 ea.
	163-124 163-123 163-100



Air Pump with Gauge



510-150 Disc.

Lever Bar



Slotted head slides easily along rim 510-149 \$19.46 ea.

Spoke Wrench



Universal to fit most spoke sizes. 510-100 \$6.80 ea.



Everest & Jennings



162-101 24" Snap on tire Disc.

162-201 22" Snap on tire



162-103 24" Snap on tire Disc.



Light Weight 162-108 24" Snap on tire

Smith & Davis



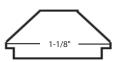
162-203 22" Snap on tire Disc.

8" Snap-On-Tire



Fits: Most Chairs 162-109 8" Snap on tire Disc.

Invacare



Invacare Low Profile DTM Tire, Black

162-116 20" Snap-On-Tire Disc. 162-115 22" Snap-On-Tire Disc. 162-111 24" Snap-On-Tire Disc.

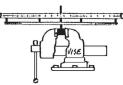


DTM Tire 162-110 24" Snap on tire \$28.22

Snap-On-Tire Tool

One stem will go through the center bearing of the wheel. The wheel will spin on this stem. The bearing fit will not necessarily be a tight fit on the stem. The stem is only used to rotate the wheel. The other stem will go between the wheel and the tire being mounted. This stem will draw the tire onto the wheel with ease while rotating the wheel.









Can't find what you're looking for? Let us make it for you!

Ocelco has its own in house Wood Shop and Custom Upholstery Shop. Let us know what you need and we will make it for you. Special size wheelchair upholstery, custom cushions (see page 56-57), adaptive seating, or whatever you may need. Let Ocelco make it to your specifications. We're here to help, please do not hesitate to call us so we can make your special request for you.

Remember "We're The Friendly People"

Pneumatic Tires, Poly Foam Filled Tires, Flat-Free Inserts & Tubes

Pneumatic Tires - Require a tube or flat free poly foam insert

Poly Foam Filled Tire - Tire filled with poly foam - typically works with 2 piece hubs

Tube - Air filled and inserts inside of pneumatic tire

Flat Free Inserts - Made of poly foam and can be inserted into existing tire







Size	Description	FILS	rig.	rai t#	Frice
6" x 1-1/4"	Pnematic Tire	Most	А	163-181	\$14.26 ea.
6" x 1-1/4"	Tube 45 Deg. Valve	Most 6" Casters		163-191	\$8.79 ea.
6" x 1-1/4"	Flat Free Insert	Most 6" Casters	1	163-209	Disc.
7" x 1-3/4"	Pnematic Tire	8" x 2" Wheels and Shepher/Meyra	А	163-133	Disc.
7" x 1-3/4"	Tube 90 Deg. Valve	Most		163-134	Disc.
8"x 1-1/4"	Pneumatic Tire	Most Casters Include Quickie	A	163-106	\$9.51 ea.
8" x 1-1/4"	Tube 45 Deg. Valve	Most		163-111	\$9.35 ea.
8" x 1-1/4"	Flat Free Insert	Most	ĺ	163-208	\$20.81 ea.
8" x 1-3/4"	Pneumatic Tire (200x44)	Most	Α	163-107	\$23.21 ea.
8" x 1-3/4"	Urethane Tire, Dark Grey	Most	Т	163-109	Disc.
8" x 1-3/4"	Tube (200x50), 90 Deg. Valve	Most	1	163-112	Disc.
8" x 1-3/4"	Flat Free Insert	Most, Including E&J 2-Piece Hub		163-210	Disc.
8" x 2"	Pneumatic Tire (200x50)	Most	Α	163-108	\$20.02 ea.
8" x 2"	Poly Foam Filled Tire (200x50)	Most		163-110	\$30.85 ea.
8" x 2"	Tube (200x50) 70 Deg. Valve	Most		163-113	\$6.63 ea.
8" x 2"	Tube (200x50 90 Deg. Valve	Most		163-125	\$11.28 ea.



Pneumatic Tires - Require a tube or flat free poly foam insert

Poly Foam Filled Tire - Tire filled with poly foam - typically works with 2 piece hubs

Tube - Air filled and inserts inside of pneumatic tire

Flat Free Inserts - Made of poly foam and can be inserted into existing tire

See Page 29 for Tread Patterns

Size	Description	Fits	Fig.	Part#	Price
9" x 3"	Pneumatic Tire (2.80/2.50-4)	Most Scooters	Α	163-135	\$24.56 ea.
9" x 3"	Poly Foam Filled Tire - Sawtooth Tread	Most Power Chair Wheels Except P-300	В	163-136	\$43.80 ea.
9" x 3"	Poly Foam Filled Tire - Wide Sawtooth Tread	Inv. Storm, Lancer, Explorer and P-300	В	163-137	\$44.02 ea.
9" x 3"	Poly Foam Filled Tire - Wide Rib Tread	Invacare Storm	Α	163-138	\$40.01 ea.
9" x 3"	Tube 90 Deg. Valve (2.80/2.50-4)	Most		163-139	\$10.93 ea.
10" x 3"	Pneumatic Tire (3.00-4) (260x85) Front	Fortress, Invacare	Α	163-190	\$21.79 ea.
10" x 3"	Pneumatic Tire (3.00-4) (260x85) Rear	Fortress	С	163-140	\$21.68 ea.
10" x 3"	Poly Foam Tire (3.00-4) (260x85) Rear	Most	С	163-141	\$47.09 ea.
10" x 3"	Poly Foam Tire (3.00-4) (260x85) Front	Most	Α	163-142	\$53.20 ea.
10" x 3"	Tube (3.00-4) (260x85) 90 Deg. Valve	Most		163-143	\$11.70 ea.
10"	Pneumatic Tire (410/350-4)	Ortho-Kinetics	D	163-144	\$23.80 ea.
10"	Pneumatic Tire (410/350-4)	Ortho-Kinetics, Sierra	D	163-145	\$57.15 ea.
11"	Pneumatic Tire (410/350-5)	Invacare and Others	Е	163-147	\$26.70 ea.
12"	Pneumatic Tire (410/350-6)	Explorer, Lancer	F	163-150	\$26.53 ea.
	Saw Tooth Tread				
10"	Tube (410/350-4) 90 Deg. Valve	Ortho-Kinetics		163-146	\$11.88 ea.
11"	Poly Foam Tire (410/350-5)	Invacare Storm and XT	Е	163-148	\$60.83 ea.
11"	Tube (410/350-5) 90 Deg. Valve	Invacare	\Box	163-149	\$13.47 ea.
12"	Poly Foam Tire (410/350-6)	Explorer and Lancer	E	163-151	Disc.
12"	Tube (410/350-6) 90 Deg. Valve	Explorer, Lancer		163-152	\$13.47 ea.
12.5" x 2.25"	Pneumatic Tire Smooth Tread	Powerchairs, ABEC	G	163-153	\$24.39 ea.
12.5" x 2.25"	Pneumatic Tire	Powerchairs,	Н	163-128	\$24.35 ea.
		Invacare and ABEC			
12.5" x 2.25"	Tube, Straight Valve	Most		163-130	\$11.88 ea.
12.5" x 2.25"	Flat Free Insert	Most		163-201	\$37.47 ea.
13" x 4"	Pneumatic Tire (4.00-5)	Pride and Shoprider	- 1	163-154	\$27.04 ea.
13" x 4"	Poly Foam Tire (4.00-5)	Pride and Shoprider	- 1	163-155	\$77.89 ea.
13" x 4"	Tube (4.00-5) 90 Deg. Valve	Pride and Shoprider		163-156	\$14.13 ea.
14" x 2.125"	Pneumatic Tire	E&J	J	163-157	Disc.
14" x 2.125"	Flat Free Insert	E&J		163-211	Disc.
14" x 2-1/8"	Tube Straight Valve	E&J		163-158	Disc.
14" x 3"	Pneumatic Tire (3.00-8)	Storm and	C	163-159	\$28.65 ea.
		Permobile			
14" x 3"	Poly Foam Tire (3.00-8)	Invacare Storm	С	163-160	\$62.43 ea.
14" x 3"	Tube (3.00-8) 90 Deg. Valve	Storm and		163-192	\$12.28 ea.
		Permobile	Ш		
14" x 4"	Pneumatic Tire (4.00-6)	Invacare Storm	- 1	163-162	Disc.
14" x 4"	Poly Foam Tire (4.00-6)	Invacare Storm	-1	163-163	\$82.59 ea.
14" x 4"	Tube (4.00-6) 90 Deg. Valve	Invacare Storm	igsqcup	163-164	\$14.13 ea.
16" x 1.75"	Pneumatic Tire	Specialty and Some	R	163-167	\$23.44 ea.
		Damaco Chairs	\sqcup		
16" x 1.75"	Flat Free Insert	Most		163-212	\$48.64 ea.
16" x 1.75"	Tube Straight Valve	Most		163-168	Disc.

More Products Web: www.ocelco.com email: cs@ocelco.com

Pneumatic Tires - Require a tube or flat free poly foam insert

Poly Foam Filled Tire - Tire filled with poly foam - typically works with 2 piece hubs

Tube - Air filled and inserts inside of pneumatic tire

Flat Free Inserts - Made of poly foam and can be inserted into existing tire

See Page 29 for Tread Patterns

Size	Description	Fits	Fig.	Part#	Price
16" x 1.25"	Pneumatic Tire	Most Pediatric Power Chairs	J	163-169	Disc.
16" x 1.25"	Tube Straight Valve	Most		163-170	Disc.
16" x 4"	Pneumatic Tire (400-8) (4.00-8)	Most	F	163-165	Disc.
16" x 4"	Tube	Most		163-166	\$17.24 ea.
18" x 2.125"	Pneumatic Tire	E&J Vortex	J	163-171	Disc.
18" x 2.125"	Tube	E&J Vortex		163-172	\$15.49 ea.
20" x 1-3/8"	Pneumatic Tire	Most	К	163-116	\$17.98 ea.
20" x 1-3/8"	Flat Free Insert	Most		163-202	\$25.30 ea.
20"x 1-3/8"& 1-1/4"	Tube	Most		163-119	\$7.08 ea.
20" x 1.75"	Pneumatic Tire	Skyway	U	163-173	Disc.
20" x 1.75"	Flat Free Insert	Most		163-203	Disc.
20" x 1.75"	Tube	Most		163-174	\$8.08 ea.
20" x 2.125"	Pneumatic Tire - Dark Grey	Most	J	163-175	Disc.
20" x 2.125"	Pneumatic Tire - Light Grey	Most	J	163-126	Disc.
20" x 2.125"	Flat Free Insert	Most		163-204	Disc.
20" x 2.125"	Tube	Most		163-120	\$7.34 ea.
22" x 1-3/8"	Pneumatic Tire (37-501) Light Grey	Most	L	163-117	\$17.66 ea.
22" x 1-3/8"	Flat Free Insert	Most		163-205	\$27.35 ea.
22" x 1-3/8"	Tube	Most		163-121	\$7.29 ea.
24" x 1-3/8" & 1-1/4"	Pneumatic Tire (37-547) Dark Grey	Most	М	163-176	Disc.
24" x 1-1/4"	Pneumatic Tire (32-547) Light Grey	Most	М	163-103	Disc.
24" x 1-1/4"	Pneumatic Tire (32-547) Light Grey, Smooth Trd	Most		163-105	\$24.89 ea.
24" x 1-3/8"	Pneumatic Tire (37-540) Light Grey	Most	N	163-177	Disc.
24" x 1-3/8"	Pneumatic Tire (37-540) Dark Grey	Most	N	163-178	Disc.
24" x 1-3/8"	Pneumatic Tire (37-540) Light Grey	Most	К	163-114	\$13.84 ea.
24" x 1-3/8"	Pneumatic Tire (32-540) Lt. Grey, Smooth Tread	Most	0	163-118	\$19.49 ea.
24"x 1-3/8"& 1-1/2"	Pneumatic Tire (40-540) Dk.Grey, All-Terrain Trd	Most	Р	163-179	Disc.
24" x 1-3/8"	Pneumatic Tire (37-540) Knobby w/ Blackwall	Most	Q	163-180	\$22.87 ea.
24" x 1-3/8"	Flat Free Insert	Most		163-206	\$26.57 ea.
24" x 1-3/8" & 1-1/4"	Tube, Straight Valve	Most		163-101	\$5.44 ea.
24" x 1-3/4"	Pneumatic Tire	Older E&J	К	163-115	Disc.
24" x 1.75"	Pneumatic Tire (47-507)	Invare and Others	R	163-104	\$19.86 ea.
24" x 1.75"	Flat Free Insert	Most		163-207	Disc.
24" x 1.75"	Tube	Most		163-102	\$8.08 ea.
24"x 2.125"	Pneumatic Tire, Dark Grey	24 x 1/34" & 1-34" Wheels	s	163-182	Disc.
24"x 2.125"	Tube	Most		163-183	\$8.08 ea.
26" x 1-3/8"	Pneumatic Tire (37-590)	Most	К	163-184	\$18.96 ea.
26" x 1-3/8"	Flat Free Insert	Most		163-213	\$29.64 ea.
26" x 1-3/8"	Tube	Most		163-185	\$7.34 ea.
26" x 2.10"	Pneumatic Tire, Knobby	Most	v	163-186	Disc.
26" x 2.125"	Tube	Most		163-187	Disc.



Our wheels are available in many configurations including Grey and black mags, pneumatic and solid black or Grey tires, varying hub widths (be sure to consider your axle length when determining the hub size you need), multiple numbers of spokes, many different handrim styles and different bearing inside diameters.

20" x 1-3/8" Black Mag, Pneumatic Tire with 3/4" Powder Coated Handrim. Hub width measured Outside of Bearing to Outside of Bearing is approximately 2-3/8". Has flush outer bearing.

Bearing I.D. 7/16" 168-211 \$98.57 ea.

Everest & Jennings, Theradyne, Quickie, Invacare & Others



20" x 1-3/8" Black Mag, Pneumatic Tire with 3/4" Stainless Steel Handrim. Hub width measured Outside of Bearing to Outside of Bearing is approximately 2-3/8". Has recessed outer bearing.

Bearing I.D. 1/2" with 7/16" Reducer 168-311 \$101.55 ea.

Invacare & Quickie



22" x 1-3/8" 8 Spoke Black Mag, Full Profile Poly Tire with 3/4" Aluminum Powder Coated Handrim.

Has flush outer bearing and fits most Invacare, E&J, Theradyne and Quickie chairs.

Bearing I.D. 7/16" 168-511 Disc.

Hub width measured Outside of Bearing to Outside of

Bearing is approximately 2-5/8"

1/2" 168-512 \$129.93 ea.

> Hub width measured Outside of Bearing to Outside of Bearing is approximately 2-1/16"

24" x 1" Alloy Spoke Rim, Solid Grey Tire with 5/8" Chrome Handrim. Has flush outer bearing. 21/2" Hub width.

Bearing I.D. 7/16" 160-111 \$54.29 ea.

5/8" 160-112 \$58.45 ea. 1/2" 160-113 \$72.73 ea. **Everest & Jennings** Theradyne, Quickie. **Invacare & Others**



24" x 1" 9 Spoke Black Mag, Solid Urethane Tire with 3/4" Plastic Handrim. Hub width measured Outside of Bearing to Outside of Bearing is approximately 2-5/8". Has flush outer bearing.

Bearing I.D. 7/16" 160-511 \$85.71 ea.

5/8" 160-512 \$91.43 ea.

1/2" 160-513 \$91.43 ea.

Everest & Jennings Theradyne, Quickie & Others



More Products Web: www.ocelco.com email: cs@ocelco.com

Available At Tel: 1-800-328-5343 Fax: 1-866-829-9744

Black Mag



24" x 1" 8 Spoke Black Mag, Solid Grey Urethane Tire with 3/4" Handrim. Hub width measured Outside of Bearing to Outside of Bearing is approximately 2-5/8". Has flush outer bearing.

Everest & Jennings Theradyne, Quickie & Others
 Bearing I.D.
 7/16"
 160-411
 Disc.

 5/8"
 160-412
 Disc.

 1/2"
 160-413
 Disc.

 12mm x 32mm
 160-414
 Disc.



24" x 1" 8 Spoke Black Mag, Solid Black Urethane Tire with 3/4" Chrome Handrim. Hub width measured Outside of Bearing to Outside of Bearing is approximately 2-5/8". Has flush outer bearing.

Everest & Jennings Theradyne, Quickie, Invacare & Others

 Bearing I.D.
 7/16"
 160-811
 Disc.

 5/8"
 160-812
 Disc.

 1/2"
 160-813
 Disc.



24" x 1" 9 Spoke Black Mag, Solid Urethane Tire with 3/4" Chrome Handrim. Hub width measured Outside of Bearing to Outside of Bearing is approximately 2-1/4". Has recessed outer bearing.

Name Income of the tra

New Invacare Chairs Drive Chairs, Cruiser and Silver Sport

 Bearing I.D. 7/16"
 168-611
 \$92.16 ea.
 Black Tire

 5/8"
 168-612
 \$97.10 ea.
 Black Tire

 1/2"
 168-613
 \$97.88 ea.
 Black Tire

 Drive Rear Wheel Assembly, Black Handrim,

 Hub Width 2-1/4".

35 mm 160-114 \$54.40 Black Tire



24" x 1-1/4" 8 Spoke Black Mag, Grey Urethane Full Profile Treaded Tire with 3/4" Chrome Handrim. Hub width measured Outside of Bearing to Outside of Bearing is approximately 2-5/8". Has flush outer bearing.

 Bearing I.D.
 7/16"
 160-607
 \$63.16 ea.
 Black Mag

 5/8"
 160-608
 Disc.
 Black Mag

 1/2"
 160-609
 Disc.
 Black Mag





24" x 1" 8 Spoke Grey Mag, Solid Dark Grey Urethane Tire with 3/4" Chrome Handrim. Hub width measured Outside of Bearing to Outside of Bearing is approximately 2-5/8". Has flush outer bearing.

Everest & Jennings Theradyne, Quickie, Invacare & Others

Bearing I.D. 7/16" 160-211 \$98.20 ea. 5/8" 160-212 \$94.64 ea. 1/2" 160-213 \$107.85 ea.



Grey Mag Heavy Duty

24" x 1" 8 Spoke Grey Mag, Solid Grey Urethane Tire with 3/4" Chrome Handrim. Hub width measured Outside of Bearing to Outside of Bearing is approximately 2-5/8". Has flush outer bearing.



Bearing I.D. 5/8" 160-415 \$88.37 ea.

Everest & Jennings

Pneumatic Tires

24" x 1-3/8" 8 Spoke Grey Mag, Grey Pneumatic Tire with 3/4" Chrome Handrim. Hub width measured Outside of Bearing to Outside of Bearing is approximately 2-5/8". Has flush outer bearing.

Bearing I.D. 7/16" 160-911 \$99.51 ea.

5/8" 160-912 \$103.36 ea. 160-913 \$116.57 ea. 1/2"

Everest & Jennings Theradyne, Quickie, **Invacare & Others**



One Arm Drives

For ordering one arm drives call toll free 800-328-5343 with the following information:

> **Make of Chair Model of Chair Serial Number**



MRI Non-Magnetic Rear Wheel, **Complete Assembly**

Rear Wheel for 18" to 20" Wide Standard MRI Wheelchair with 7/16" Bearings Includes Wheel, Bearings 160-950 \$372.35 ea.



Rear Wheel for 22" to 24" Wide Standard MRI Wheelchair with 5/8" Bearings

Includes Wheel, Bearings 160-951 \$372.35 ea.

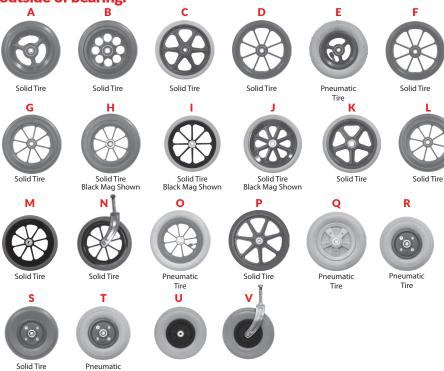


Rear Wheel for 24" to 26" Wide Heavy Duty

MRI Wheelchair with 5/8" Bearings Includes Wheel, Ceramic Bearings 160-952 Disc.



All Hub Widths are approximate and measure outside of bearing to outside of bearing.



c:	December 1	Description Library Class	Et	Dt//	Dutan
Size	Description	Bearing Hub Size	Fig.	Part#	Price
5" x 1"	3 Spoke Black Mag, Black Urethane Tire	5/16" 1"	Α	161-600	\$40.74 ea.
5" x 1"	8 Spoke Black Mag, Black Urethane Tire	5/16" 1-1/2"	В	161-608	Disc.
5" x 1"	8 Spoke Black Mag, Black Urethane Tire	5/16" 1-3/4"	В	161-601	Disc.
6"x1"	6 Spoke Black Mag, Black Rubber Tire	5/16" 1"	C	161-616	\$32.57 ea.
6" x 1"	8 Spoke Black Mag, Grey Urethane Tire	5/16" 1-1/2"	D	161-617	\$29.29 ea.
6" x 1"	8 Spoke Black Mag, Grey Urethane Tire	7/16" 1-3/4"	D	161-609	\$39.64 ea.
6" x 1"	8 Spoke Black Mag, Grey Urethane Tire	5/16" 1-3/4"	D	161-602	\$28.29 ea.
6-1/4"	3 Spoke Black Mag, Pneumatic Tire	5/16" 1"	Е	161-462	\$55.58 ea.
6-1/4"	8 Spoke Black Mag,Black Urethane Tire	5/16" 1-1/2"	G	161-618	\$26.68 ea.
6-1/4"	8 Spoke Black Mag,Black Urethane Tire	7/16" 1-1/2"	F	161-610	\$28.33 ea.
6-1/4"	8 Spoke Black Mag,Black Urethane Tire	5/16" 1-1/2"	F	161-603	\$26.68 ea.
7" x 1"	8 Spoke Black Mag, Black Urethane Tire	5/16" 1-1/2"	G	161-619	\$36.63 ea.
7" x 1"	8 Spoke Black Mag, Black Urethane Tire	5/16" 1-1/2"	G	161-604	\$40.76 ea.
7-1/2" x 1"	8 Spoke Black Mag, Black Urethane Tire	7/16" 2-3/8"	Н	161-612	\$36.63 ea.
8" x 1"	7 Spoke(Black Mag), Grey Rubber Tire	5/16" 2-5/8"	-	161-412	\$20.60 ea.
8" x 1"	8 Spoke (Grey Mag), Grey Rubber Tire	7/16" 2-3/8"	J	161-211	\$20.84 ea.
8" x 1"	8 Spoke (Black Mag), Grey Rubber Tire	7/16" 2-3/8"	J	161-411	\$21.02 ea.
8" x 1"	8 Spoke (Black Mag), Grey Rubber Tire	1/4" 2-3/8"	J	161-413	Disc.
8" x 1"	8 Spoke (Grey Mag), Grey Rubber Tire	1/4" 2-3/8"	J	161-213	Disc.
8" x 1"	5 Spoke HD Grey Mag, Grey Rubber Tire	7/16" 2-3/8"	К	161-311	\$33.15 ea.
8" x 1"	5 Spoke HD Black Mag, Grey Rubber Tire	7/16" 2-3/8"	К	161-511	\$33.80 ea.
8" x 1"	8 Spoke Black Mag, Grey Rubber Tire	5/16" Precision 1-1/2"	L	161-621	Disc.
8" x 1"	8 Spoke Black Mag, Grey Rubber Tire	7/16" Flange 1-3/4"	L	161-613	\$35.47 ea.
8" x 1"	8 Spoke Black Mag, Grey Rubber Tire	5/16" Flange 1-3/4"	L	161-606	\$28.53 ea.
8" x 1"	8 Spoke Black Mag, Grey Rubber Tire	8mm Flange 56mm	L	161-414	\$11.44 ea.



Flat Free

See Page 35 for Hub Patterns

Size	Description	Bearing Hub Size	Fig.	Part#	Price
8" x 1"	MRI Non-Magnetic 18" to 24" Wheelchair	N/A	М	161-640	\$55.84 ea.
8" x 1"	MRI Non-Magnetic 18" to 24" Wheelchair	N/A	N	161-641	\$175.47 ea.
8" x 1-1/4"	8 Spoke Black Mag, Grey Pneumatic Tire	7/16" 2-3/8"	0	161-471	\$40.37 ea.
8" x 1-1/4"	7 Spoke Black Mag, Black Urethane Tire	5/16" 1-3/4"	P	161-491	\$54.00 ea.
8" x 1-3/4"	2 Piece Grey Hub, Grey Pneumatic Tire	5/16" 2-1/2"	Q	161-222	\$83.39 ea.
8" x 2"	2 Piece Black Hub, Grey Pneumatic Tire	5/16" 2-1/2"	R	161-482	\$45.18 ea.
8" x 2"	2 Piece Black Hub, Grey Pneumatic Tire	7/16" 2-1/2"	R	161-481	\$52.11 ea.
8" x 2"	2 Piece Black Hub, Black Urethane Tire	5/16" 2-1/2"	S	161-607	\$45.51 ea.
8" x 2"	2 Piece Black Hub, Black Urethane Tire	7/16" 2-1/2"	S	161-614	\$52.44 ea.
8" x 2"	2 Piece Black Hub, Grey Flat Free Pneu- matic Poly Foam Filled Tire	5/16" 2-1/2"	Т	161-497	\$57.02 ea.
8" x 2"	MRI Non-Magnetic 24" to 26" Wheelchair	N/A	U	161-642	\$69.80 ea.
8" x 2"	MRI Non-Magnetic 24" to 26" Wheelchair	N/A	V	161-643	\$185.04 ea.



A E&J Chrome Fork *167-101 \$16.09 ea.

1/2" stem diameter - $2\frac{1}{2}$ " stem length 5" fork length - $2\frac{9}{16}$ " fork opening accepts $\frac{5}{16}$ " axle - 1 Axle position

E&J Black Fork *167-102 \$12.16 ea. 1/2" stem diameter - $2\frac{1}{2}$ " stem length 5" fork length - $2\frac{9}{16}$ " fork opening accepts $\frac{5}{6}$ " axle - 1 Axle position

- F **Drive Fork** 167-209 Disc.

 12mm stem diameter 2 %₁₆" stem length
 51/4" fork length 2 5/8" fork opening
 accepts 8mm axle 1 Axle position
 Commonly Fits Go-Kart, Navajo &
 Transport Chairs
- E Black Aluminum Fork 167-207 \$66.76 ea. 1/2" stem diameter 2 ¾" stem length 7 ½" fork length 2 ½" fork opening accepts 5/16" axle 3 axle positions Commonly Fits Invacare Tracer SX5

Black Aluminum Fork 167-500 \$21.02 ea. 1/2" stem diameter - $2\frac{7}{16}$ " stem length 6" fork length - $2\frac{3}{8}$ " fork opening accepts 8mm axle - 3 axle positions Commonly Fits Wheelchairs with 8 mm Axles

Black Steel Fork 167-208 \$43.87 ea. 1/2" stem diameter - 2 ¾" stem length 7 ½" fork length - 2 ½" fork opening accepts 7/16" axle - 3 axle positions Commonly Fits Invacare Tracer EX2

- H **Drive Fork** 167-211 Disc.

 13mm stem diameter 2 ½" stem length 7 " fork length 1 "/₁₆" fork opening accepts 8mm axle 4 axle positions
 Black Aluminum Fits Cirrus IV Only
- | **Drive Fork** 167-212 \$25.00 ea. 13mm stem diameter - 2 $\frac{7}{16}$ " stem length 7 $\frac{1}{4}$ " fork length - 2 $\frac{7}{16}$ " fork opening accepts 11mm axle - 3 axle positions Black Aluminum - Fits Cruiser and Silver Sport
- J MRI Non-Magnetic Fork 167-520 \$106.41 ea. Front Fork with Nut, for Standard and Heavy Duty MRI Wheelchairs

Axle Spacers



166-320 5/16" I.D. x 1/16" Long \$3.56 pk. 166-322 5/16" I.D. x 3/8" Long \$12.46 pk. 166-323 7/16" I.D. x 1/16" Long \$10.39 pk. 166-334 1/2" I.D. x 3/4" Long Disc.

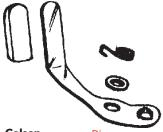
All spacers come in a package of 4.



Invacare Complete \$10.56 ea.

Left 143-110 Right 143-120

Spring Only \$2.12 pr. 143-137 Pair



Colson Left

143-310 Right 143-320

Spring Only Disc. Left 143-332 Right 143-333

Everest & Jennings



\$5.97 ea. 143-510 Left Right 143-520 **Spring Only** Disc. Left 143-530 Right 143-531



143-503 \$11.80 ea.



143-501 Disc.

Legrest Release Levers

Everest & Jennings



Release Lever 144-500 \$41.09 ea.



Adjustment Rod 144-501 \$12.30 ea.

Invacare



Complete Set 144-130 Disc.

Gendron



Release Lever \$30.67 ea. Left 144-210 Right 144-220



Release Lever Right, Limited Availability

Release Lever \$46.93 Left 144-411 Right 144-421



Disc.

Disc.

144-221

Universal Calf Pads and Padded Covers

Padded Calf Pad Covers

Turn your plastic calf pad into a padded 145-1CL \$15.60 ea. calf pad with this cover.

146-2CL \$7.18 ea.

Available in all colors below, except Mauve & Jade.

Plastic Calf Pads

Available in Blue, Grey, Black or Brown

Padded Calf Pads

146-3CL Black Base \$17.90 ea. Available in all colors below.

Fits:

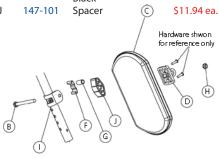
Invacare **Everest & Jennings** Smith & Davis Lumex



Colors for Padded Calf Pads Above: 67 Dark Blue, 68 Royal Blue, 83 Nutmeg, 82 Camel, 23 Mauve, 27 Burgundy, 54 Cactus, 57 Jade, 96 Beige, 46 Black or 44 Grey Color page 69

Invacare **Calf Pad Assembly**

Fig.	Part #	Description	Price
	146-2CL	Calf Pad Cover	\$7.18 ea.
		Specify Color Above	
В	164-480	Bolt	\$1.66 ea.
C	145-1CL	Calf Pad, Plastic	\$15.60 ea.
D	147-102	Pad Plate	\$5.89 ea.
	147-103	Swivel Bracket	\$26.23 ea.
F	147-104	Spring	\$12.39 ea.
G	147-105	Bushing	\$13.76 ea.
Н	164-506	Nut	\$.26 ea.
I	147-106	Mounting Bracket	Disc.
		Black	



MRI Non-Magnetic Calf Pads

Padded Calf Pad for MRI Legrests

Hole Spacing: 2"

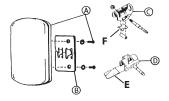
Green (50)

Choose Color 146-6CL \$52.35 ea. Available in Burgundy (27) or



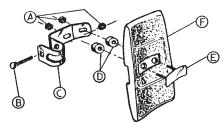
Everest & Jennings Calf Pad Assembly

Fig.	Part #	Description	Price
Α	146-1CL	Padded Calf Pad	Disc.
		Specify Color Above	<u> </u>
Α	145-1CL	Plastic Calf Pad	\$15.60 ea.
		Blue, Grey or Cocoa	
В	147-501	Plate w/Spring	\$4.22 ea.
C	147-502	Swivel Bracket	\$8.54 ea.
F	147-508	Spring Only	\$1.18 ea.



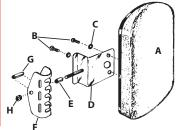
Theradyne or American **Calf Pad Assembly**

Fig.	Part #	Description	Price
Α	164-507	Nuts	\$.69 ea.
В	147-202	Carriage Bolt	\$.26 ea.
C	147-203	Swivel Bracket	Disc.
D	147-204	Grey Vibro	\$1.06 ea.
Ε	147-205	Calf Pad Plate	Disc.
F	145-246	Calf Pad, Plastic	Disc.
	146-2CL	Calf Pad Cover	\$7.18 ea.
		Specify Color Abov	e



Gendron Calf Pad Assembly

		· ·	,
Fi	g. Part#	Description	Price
Α	146-7CL	Calf Pad Padded	\$22.73 ea.
		Specify color belo	W
В	147-413	Screw	\$.26 ea.
C	147-414	Lock Washer	\$.26 ea.
D	147-415	Pad Plate	\$27.73 ea.
Ε	147-416	Bushing	\$2.78 ea.
F	147-417	Swivel Bracket	\$16.41 ea.
G	147-418	Bushing	\$1.08 ea.
Н	147-419	Lock Nut	\$.26 ea.
		c A	
	R_	I de la	1



Footplates

Standard Footplate For 7/8" tubing

148-100 Aluminum \$11.52 ea. 148-116 Plastic \$11.21 ea.

MRI Non-Magnetic Footplates

18" to 24" MRI Standard Chair 148-122 \$61.78 ea. 24" to 26" MRI Heavy Duty Chair 148-121 \$93.06 ea.

Oversize Footplate Black, 8-1/2"L x 7-3/4"W For 7/8" tubing

148-101 Left side \$91.09 ea. 148-102 Right Side \$91.09 ea.



148-120 Plastic





Tube Cap \$1.33 ea. 125-105 Grey Brown 125-100 125-102 Black



Roller Bumper 149-103 \$4.40 ea.



MRI Non-Magnetic Roller Bumper, for HD Chairs only Fits 34" I.D. tubing 149-151 \$23.45 ea.



MRI Non-Magnetic

Screw for MRI Foot / Legrest Rubber Bumper, Fits all MRI Chairs 149-153 \$9.99 ea.



\$.96 ea.

Black Rubber

Legrest Release **Levers Cap** 125-103 \$1.98 ea.

Legrest Grip

Rubber 1/2" x 1/8" Grey 120-105 \$2.19 ea. 1/2" x 1/8" Black 120-112 \$2.67 ea.

Extension Tube with Draw Bolt



148-111 \$12.32 ea.

Everest & Jennings Footrest & Legrest Draw Bolt

Adult 148-103 \$4.40 ea.

Standard Footplate with **Extension Tube & Draw Bolt**

With Out Heel Loops \$22.88 ea. 148-105 Left 148-106 Right With Heel Loops \$23.62 ea. Left 148-107 Right 148-108

MRI Non-Magnetic Draw-Bolt Style Replacement Extension **Tube Assembly and Footrest** 18" MRI Fixed Chair, Choose Side

148-150-X

Clamp-On Style

18" MRI Fixed Chair, Choose Side \$117.31 ea. 148-151-X

Footrest Hangers



E & J Camlock \$23.94 ea. 148-112 Left Right 148-113

Invacare Camlock \$28.39 ea. 148-114 Right 148-115



Foot & Legrest Clamp

149-107 \$3.32 ea. 3/4"-7/8" 149-120 \$4.71 ea. 7/8"-1"

Damper



Grey Rubber 149-100 \$1.11 ea. 149-152 \$12.41 ea.



MRI Tension "O" Ring, Fits all MRI Chairs

Spring Steel



149-112 \$2.67 ea.





149-110 \$1.49 ea.

Spring Steel

Footplate Springs



Invacare 149-108 \$1.31 ea.

Gendron 149-109 \$2.78 ea.

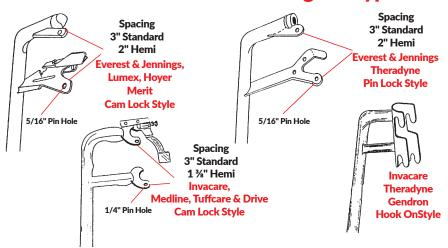
Spring Steel

Visit us online WheelchairParts.com for additional products & options





Determine Your Footrest or Legrest Type



Front Rigging Locking Kits

Prevent removal and possible loss of your expensive swingaway footrests or legrests. Threadless end caps push onto the bottom pin and make it difficult to remove your front rigging. Clamp style, clamps onto the bottom pin by tightening the allen head screw, allen wrench included in this set.



149-104 1/4" \$1.28 ea. 5/16" 149-105 \$1.28 ea. 149-106 7/16"-1/2" \$2.64 ea. **MRI Non-Magnetic Locking Kit**

Clamp Locks Clamp Locks 1/4" 149-117 1/4" \$8.93 pr. 149-154 \$35.17 pr. 5/16" 149-118 \$8.93 pr.

Heel and Toe Loops



Econo Heel Loop 196-102 \$5.62 ea. Heel Loop 196-100-CL \$6.58 ea. Padded Heel Loop 196-101-CL \$8.59 ea. Toe Loop 196-200-CL \$7.37 ea. Padded Toe Loop 196-201-CL \$9.50 ea.





MRI Non-Magnetic Heel Loops



18" to 24" Wide MRI 196-130 \$72.65 ea. Standard Chairs Universal Fit 24" to 26" Wide MRI 196-131-X \$72.65 ea. **Heavy Duty Chairs** Choose Side, L or R

MRI Non-Magnetic Heel Loop and Footplate

18" to 24" Wide MRI Standard Chairs Choose Side, L or R 24" to 26" Wide MRI **Heavy Duty Chairs** Choose Side, L or R

196-133-X \$97.01 ea.

196-132-X Disc.

Footrest Pads

Specify color from page 69

Made with ½" foam. Attaches to footrests with velcro straps or metal hooks. Velcro style or hook on style are made for 18" wide chairs. Special sizes available upon request.



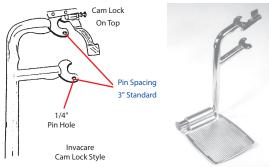
Footrest Pad

Velcro 191-1CL \$37.69 ea. Hooks 196-202-CL \$37.84 ea.

More Products Web: www.ocelco.com Available At Tel: 1-800-328-5343 Fax: 1-866-829-9744

email: cs@ocelco.com

Invacare Cam-Lock Swingaway Detachable Footrests



To convert hook-on style chairs to accept swingaway footrests, see adapters on Page 39-40.

Standard

Sold in Pairs Economy Black Plastic Footplates w/ Heel Loops 140-202 \$38.87 pr.

Sold by Side Deluxe Silver Aluminum Footplates Left - 140-110-L \$43.24 ea. Right -140-110-R \$43.24 ea.

Sold in Pairs Deluxe Black Aluminum Footplates w/ Heel Loops 140-200 \$39.64 pr.

Cam Lock On Top Pin Spacing 1-3/8" Hemi 1/4" Pin Hole

Invacare & Drive

Cam Lock Style



Hemi

Sold in Pairs Economy Black Plastic Footplates w/ Heel Loops 140-203 \$39.64 pr.

Sold in Pairs Deluxe Silver Aluminum Footplates 140-204 \$70.73 pr.

Sold in Pairs Deluxe Black Aluminum Footplates w/ Heel Loops 140-201 \$63.73 pr.

Gendron Cam-Lock Swingaway Detachable Footrests



Hook-On Detachable

Footrests

140-010 Left \$102.04 ea. 140-020 Right \$102.04 ea.



Standard and Hemi 140-630 Pair \$349.09 ea.

> Do you have a hook-on style chair and want to convert it to detachable swingaway footrests?

Adapters convert Hook-on style chairs to accept Gendron swingaway cam-lock footrests. These brackets will fit Invacare, Gendron and Theradyne hook-on style chairs.

Only Gendron Footrests will fit the adapters.

Only Gendron Footrests will fit the adapte 142-410-L Left Disc. 142-410-R Right Disc.

MRI Non-Magnetic Footrests



MRI Non-Magnetic Footrests
Detachable Swing-Away with Heel Loops,

Detachable Swing-Away with Heel Loops, Choose **Left or Right**

18" to 20" Wide Chairs, Standard 140-701-X \$186.90 ea. 22" to 24" Wide Chairs, Standard 140-702-X \$299.06 ea. 24" to 26" Wide Chairs, Heavy Duty

140-703-X \$336.65 ea.



O2 Concepts Oxlife Oxygen Concentrators

Patented EnergySmart® technology



Oxlife Independence Oxygen Concentrator



SKU: 207-001-BA Price: \$2,105.26

Oxlife Independence® Oxygen Concentrators take POC performance to the next level. With patented EnergySmart® technology, it boasts the longest battery life in class and delivers over three times the flow of the leading POC.

Benefits:

- Best battery life in class
- Continuous flow up to 3.0 LPM for safe sleep
- With DNA Technology, Oxlife Independence is the world's first smart POC

Oxlife Freedom Portable Oxygen Concentrator



SKU: 207-002 Price: \$1,375.00

Oxlife Freedom® Portable Oxygen Concentrators deliver a smaller 5lb device built on the technology and reliability of the Independence. With patented Energy Smart Technology®, it boasts long battery life and delivers the same robust pulse oxygen dosage as the Independence.

Benefits:

- Large LCD screen with simple control display
- Smart Battery with long life and quick recharge life
- Pulse flow settings of 1 5



Accessory Bag SKU: 207-005

Price: \$39.22



Freedom Carry Bag SKU: 207-007

Price: \$78.43



Oxlife Protective Cover SKU: 207-006

Price: \$122.95



Freedom Concentrator Battery SKU: 207-004

3KU. 207-004

Price: \$354.55



Concentrator Inlet Filter

SKU: 207-008

Price: \$19.61

More Products Available At

Tel: 1-800-328-5343 Web: www.ocelco.com

Fax: 1-866-829-9744 email: cs@ocelco.com

E&J, Lumex, Hoyer, Merit & New Theradyne Cam-Lock Swingaway Detachable Footrests



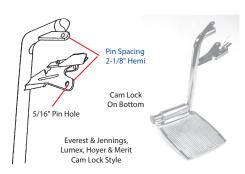
Standard

Sold per Side Economy Standard Release Levers, Silver Aluminum Footplates 140-510 Left \$42.64 ea.

140-510 Left \$42.64 ea. 140-520 Right \$39.02 ea.

Sold per Side Deluxe Standard Release Levers, Silver Aluminum Footplates w/ Heel Loops

140-512 Left \$40.51 ea. 140-522 Right \$40.51 ea.



Hemi

Sold per Side Economy Standard Release Levers, Silver Aluminum Footplates

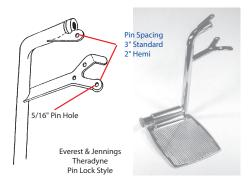
140-514 Left \$38.51 ea.

140-524 Right \$38.51 ea.

Sold per Side Deluxe Standard Release Levers, Silver Aluminum Footplates w/ Heel Loops

140-518 Left \$40.51 ea. 140-528 Right \$40.51 ea.

Pin Lock Swingaway Detachable Footrests



Everest & Jennings

140-511	Standard Left	\$44.25 ea.
140-521	Standard Right	\$44.25 ea.
140-516	<u>Hemi</u> Left	\$50.33 ea.
140-526	Hemi Right	\$50.33 ea.

Old Theradyne

	-	
140-511	Standard Left	\$44.25 ea.
140-521	Standard Right	\$44.25 ea.
140-515	<u>Hemi</u> Left	Disc.
140-525	Hemi Right	Disc.

MRI Non-Magnetic Legrests

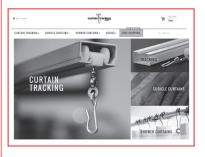
MRI Non-Magnetic Legrests

Detachable Swing-Away with
Heel Loops and Calf Pads
Choose Side (X): (L)Left or (R)Right
Choose Color(CL): Burgundy -27 or Green - 50

18" to 24" Wide Chairs, Standard 140-750-X-CL Disc. 24" to 26" Wide Chairs, Heavy Duty 140-751-X-CL \$440.33 ea.



Visit our New Online Store www.CurtainTracking.com





Invacare Cam-Lock Swingaway Detachable Elevating Legrests



Standard

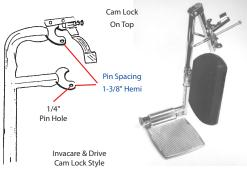
Sold in Pairs Economy Black Padded Calf Pads, **Black Plastic Footplates** 141-800-46 Pair \$82.22 pr.

Sold per Side Deluxe Padded Calf Pads, Silver Aluminum Footplates

141-200-CL Left \$80.49 ea. 141-300-CL Right \$80.49 ea.

Sold in Pairs Economy Padded Calf Pads, Black Aluminum Footplates 141-804-46 Pair \$96.86 pr.

For padded calf pad cover order 146-2CL \$7.18 ea.



Hemi

Sold in Pairs Economy Black Plastic Calf Pads, **Black Plastic Footplates** 141-801-46 Pair \$67.47 pr.

Sold per Side Deluxe Padded Calf Pads, Silver Aluminum Footplates 141-240-CL Left \$78.27 ea. 141-340-CL Right \$78.27 ea.

Sold in Pairs Economy Black Padded Calf Pads, **Black Plastic Footplates** 141-802-46 Pair \$96.86 pr.

For padded calf pad cover order 146-2CL \$7.18 ea.



Articulating Legrest (Invacare SmartLeg™)

Hemi Pin Spacing 1-3/8" Hemi 141-360-46 Pair \$147.00 pr.

Black Calf Pad

An articulating legrest will lengthen the bar as the legrest is raised. This will provide enough length for the leg to extend and the foot will not push against the footplate.

Gendron Cam-Lock Swingaway Detachable Elevating Legrests

Features: Padded Calf Pad and Silver Aluminum Footplates



Hook-On Detachable Elevating Legrests

Invacare, Gendron & Theradyne

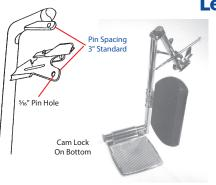
Features: Padded Calf Pad and Silver **Aluminum Footplates**

141-010-CL Left Disc. 141-020-CL Right Disc.

Available colors: Grey, Burgundy, Dk. Blue, Brown and Black



E & J, Lumex, Hoyer, Merit & New Theradyne Cam-Lock Swingaway Detachable Elevating Legrests

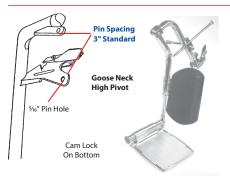


Standard

Sold in Pairs Padded Calf Pads, Silver Aluminum Footplates 141-803-CL Pair \$99.67 pr.

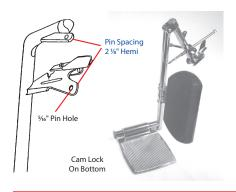
Sold in Pairs Plastic Calf Pads, Silver Aluminum Footplates 141-805-CL Pair \$86.83 pr.

For padded calf pad cover order: 146-2CL \$7.18 ea.



High Pivot/Recliner

Sold per Side Deluxe Padded Calf Pads, Silver Aluminum Footplates 141-640-CL Left \$85.77 pr. 141-740-CL Right \$85.77 pr.



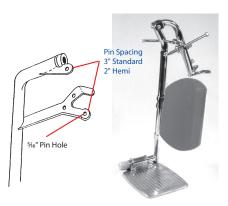
Hemi

Sold per Side Economy Plastic Calf Pads, Silver Aluminum Footplates 141-620-CL Left \$67.06 pr. 141-720-CL Right \$67.06 pr.

Sold per Side Deluxe Padded Calf Pads, Silver Aluminum Footplates 141-630-CL Left \$68.73 pr. 141-730-CL Right \$68.73 pr.

For padded calf pad cover order: 146-2CL \$7.18 ea.

Pin Lock Swingaway Detachable Elevating Legrests



Everest & Jennings

Features: Padded Calf Pads and Silver Aluminum Footplates

 141-410-CL
 Standard Left
 \$101.73 ea.

 141-510-CL
 Standard Right
 \$101.73 ea.

 141-440-CL
 Hemi Left
 \$101.73 ea.

 141-540-CL
 Hemi Right
 \$101.73 ea.

Old Theradyne

Features: Padded Calf Pads and Silver Aluminum Footplates

 141-410-CL
 Standard Left
 \$101.73 ea.

 141-510-CL
 Standard Right
 \$101.73 ea.

 141-430-46
 Hemi Left
 Disc.

 141-530-46
 Hemi Right
 Disc.

For padded calf pad cover order: 146-2CL \$7.18 ea.





Standard Rear Anti-Tippers

These anti-tippers fit standard frames for E&J, Theradyne, Tuffcare, Hoyer, Old Style Invacare, and others with a kick tube height of 3" to 5" from bottom of kick tube to floor. Fit on the outside of tubing.

Push Button Anti-Tipper

- Wheeled, fits over 7/8" O.D. Tubing 193-124 \$42.07 a pair
- Wheeled, fits over 1" O.D. Tubing 193-122 \$42.07 a pair
- Bumper, fits over 7/8" O.D. Tubing 193-120 \$41.78 a pair Bumper, fits over 1" O.D. Tubing

193-121 \$41.23 a pair

Clamp On Anti-Tipper

- Wheeled, fits over 7/8" O.D. Tubing 193-110 \$48.04 a pair
- Wheeled, fits over 1" O.D. Tubing 193-113 \$48.05 a pair
- Bumper, fits over 7/8" O.D. Tubing 193-111 \$46.36 a pair
- D Bumper, fits over 1" O.D. Tubing 193-112 \$42.30 a pair

Adjustable Height Rear Anti-Tippers

These anti-tippers fit standard frames for new style Invacare, Medline and others with a kick tube height of 6" to 10-1/2" from bottom of kick tube to floor. Fit on the outside of tubing.

Push Button Anti-Tipper

- Wheeled, fits over 7/8" O.D. Tubing 193-140 \$57.54 a pair
- Wheeled, fits over 1" O.D. Tubing 193-141 \$57.54 a pair
- Bumper, fits over 7/8" O.D. Tubing 193-142 \$56.23 a pair
- Bumper, fits over 1" O.D. Tubing 193-143 \$56.20 a pair

Clamp On Anti-Tipper

- Wheel and Bumper, fits over 7/8" O.D. Tubing 193-144 \$63.64 a pair
- G Wheel and Bumper, fits over 1" O.D. Tubina 193-145 \$63.64 a pair

Tel: 1-800-328-5343 Fax: 1-866-829-9744

Super-Hemi Rear Anti-Tippers

These anti-tippers fit most any standard super-hemi frames with 7/8" tubing. Fit on the outside of tubing.

Push Button Anti-Tipper

- Wheeled, 1" Drop 193-118 \$42.81 a pair
- Wheeled, No Drop 193-123 \$36.55 a pair

MRI Wheelchair Non-Magnetic Rear Anti-Tippers

These anti-tippers fit most any standard MRI wheelchairs, non-magnetic for use in MRI room. Kick tube height of 3" to 5" from bottom of kick tube to floor. Fit on the outside of tubing.

Push Button Anti-Tipper

Bumper, fits over 7/8" O.D. Tubing 193-170 \$65.18 a pair

Wheelchair I.V. Poles and Oxygen Holders

AI.V. Pole, 2 Hook

Fits most standard chairs, I.V. pole is adjustable

STD Chair 198-100 \$51.97 ea. MRI Chair (non-magnetic) 198-110 \$196.35 ea.

B I.V. Pole, 1 Hook

Fits most standard chairs, I.V. pole is adjustable \$74.41 ea. STD Chair

C Oxygen Tank Holder

Fits most standard chairs, oxygen holder is for D-E size cylinders

STD Chair Right Side Mount 198-200 \$63.00 ea. STD Chair Left Side Mount 198-201 \$62.54 ea. MRI Chair (non-magnetic) 198-210 \$162.97 ea. Right Side Mount

D I.V. Pole and Oxygen Tank Holder

Fits most standard chairs, adjustable in height, oxygen holder is for D-E size cylinders

STD Chair 198-300 \$57.29 ea. MRI Chair (non-magnetic) 198-310 \$264.96 ea.

E O2 Tank Carrier for Rollators

Attaches conveniently to the frame of a 3- or 4-wheel rollator. Provides secure handling of a single D or E cylinder where a mobile oxygen unit is required. Fits most rollators **STD Rollators** 250-193 Disc.







Front Anti-Tippers

This product prevents patients from tipping forward on the wheelchair. Fits on 7/8" and 1" O.D. tubing.

Front Anti-Tippers

7/8" O.D. Tubing 193-102 \$24.79 ea. 1"O.D. Tubing 193-119 \$21.65 ea.



Adjustable Front Anti-tippers

Five height adjustments; fits full height to low hemi chairs. Fits both 7/8" and 1" frame diameter.

Made from durable powder coated steel tubing and heavy gauge chrome plated steel.

2" easy gliding wheels.

Mounting hardware and easy to follow installation instructions included.

Anti-Tippers 193-156 \$76.47 a pair



Light & Go Mobility Light

Features:

Patented motion and light-activated technology For hands-free use with wheelchairs, Walkers and Rollators Comes with protective rubber boot 3 bright, long-life LEDs for enhanced visibility Runs on 2 standard AAA batteries (included) Easy-to-use clamp with foam padding for secure grip

Light & Go Mobility Light 240-305







Rear Anti-Tipppers for use with Invacare Veranda

These rear anti-tippers are made specifically for use with the Invacare Veranda Wheelchair. They connect to the rear tubes of the wheelchair. These anti-tippers only come in the color black.

Rear Anti-Tipper 193-100 \$31.12 a pair



Universal Fit Adjustable Height Rear Anti-Tipper

Made of strong bar stock, this anti-tipper will help you streamline your inventory. It's the only anti-tipper that you need to stock. New quick adjust feature allows the anti-tipper to be positioned properly without the use of tools. Flat black powder coat finish or Chrome finish available. 2 Inch Durable Plastic Wheel.

Black Anti-Tipper 193-171 Disc. Chrome Anti-Tipper 193-172 \$35.69 a pair



Adjustable Anti-Theft Bar

This device prevents the wheelchair from folding up. It works on wheelchairs from 16" to 24" wide.

Anti-Theft Bar

16" to 20" Wide 199-109 \$25.14 ea. 22" to 24" Wide 199-110 \$28.25 ea.



Over Head Anti-Theft Bar

This over head device prevents the wheelchair from folding up. Fits wheelchairs 18" to 26" wide. Other sizes available upon request. No available in non-magnetic for MRI wheelchairs.

STD Wheelchairs

18" Wide 199-111 \$84.82 ea. 20" Wide 199-115 \$98.36 ea. 22" Wide 199-118 \$98.36 ea. 24" Wide 199-116 \$98.36 ea. 26" Wide 199-117 \$98.36 ea.

MRI Wheelchair (non-magnetic)

18"Wide 199-130 Disc. 20" Wide 199-132 \$307.40 ea. 22"Wide 199-131 \$307.40 ea. 24"Wide 199-133 \$307.40 ea.



Universal Wheelchair Brake Extensions

Features:

Available in three lengths. Available in two slot sizes Available with or without elastic cord.

Elastic Cord

The elastic cord connects the extension to the brake. This helps to hold the extension on the brake.

	1	
١	Vilv	В

A Without Elastic Cord \$6.19 ea.

6" Extension with 1/8" Slot Size 154-102 6" Extension with 3/16" Slot Size 154-105 8" Extension with 1/8" Slot Size 154-101 8" Extension with 3/16" Slot Size 154-104 10" Extension with 1/8" Slot Size 154-100 10" Extension with 3/16" Slot Size 154-103

B With Elastic Cord

\$10.59 ea. 6" Extension with 1/8" Slot Size 154-108 6" Extension with 3/16" Slot Size 154-111 8" Extension with 1/8" Slot Size 154-107 8" Extension with 3/16" Slot Size 154-110 10" Extension with 1/8" Slot Size 154-106 10" Extension with 3/16" Slot Size 154-109

Available At

More Products Web: www.ocelco.com email: cs@ocelco.com Tel: 1-800-328-5343 Fax: 1-866-829-9744

Full Size Wheelchair Trays







One size fits all adult and junior wheelchairs. Velcro straps fasten tray securely to any style arm. Three styles to choose from.

Trays

- A Wood (24"x20"x½")
- B Acrylic (23"x19"x1/4")
- C Padded (24"x20"x1")

195-100	\$54.63 ea.
195-103	\$87.20 ea.
195-2CL*	\$101.53 ea.



Wheelchair Headrest Extension

Made with Naugahyde, 1" foam and chrome plated mounting hardware. Mounts beneath top two upholstery screws on the back of most wheelchairs. Adjustable height.

 Headrest Extension
 \$77.39 ea.

 Narrow Adult 16"
 197-1CL

 Standard Adult 18"
 197-2CL

 Flare Back 20"
 197-3CL

Specify color from page 69



Lateral Supports

Made with Naugahyde, 1" foam and ½" wood with 1" web and velcro straps to attach to chair. Specify left or right when sitting in chair. Custom sizes available upon request on all upholstered items.

Lateral Support \$100.26 ea.
Left Side 194-3CL-SD
Right Side 194-3CL-SD

Specify color from page 69

Arm Trough



Available in two standard lengths. Desk Arms 9"x5"x5". Full Arms 12"x5"x5".

Special sizes available upon request.

Armrest Pads \$69.97 ea. Full Arm 194-8CL Desk Arm 194-7CL

Specify color from page 69

Wrap Around Armrest Pads



Made with Naugahyde. 1½" foam. 2" velcro, and ties for attaching to arms. Aids in positioning of the patient.

Armrest Pads \$56.65 ea.
Full Arm 194-5CL
Desk Arm 194-6CL

Specify color from page 69

Lumbar Pad



Made with Naugahyde. 15" long x 3" tall x 2" deep foam. 1" web straps with plastic buckle.

703-205-CL \$46.42 ea.

Specify color from page 69

Headrest Pad



Made with Naugahyde. 15½" wide x 6" deep x 5" Tall. 1½" web straps and velcro for attaching to chair.

Headrest 202-4CL \$74.01 ea. *Specify color from page 69*

Padded Footplates



Made with 1" foam. Attaches with velcro to footrests. Fits standard footplates. Special sizes available upon request.

Padded Footplates 196-4CL \$35.99 pr. *Specify color from page 69*



Attaching Hardware Included

 Econo Heel Loop
 196-102
 \$5.62

 Heel Loop
 196-100-CL
 \$6.58

 Padded Heel Loop
 196-101-CL
 \$8.59

 Toe Loop
 196-200-CL
 \$7.37

 Padded Toe Loop
 196-201-CL
 \$9.50

Specify color from page 69



Padded Calf and Foot Board

Made with 1" foam and ½" wood. Attaches to footrests with velcro and buckles. Fits standard 18" wide chairs. Special sizes available upon request.

Calf and Foot Board 196-5CL \$117.71 ea.

Specify color from page 69

Footrest Pads

Made with ½" foam. Attaches to footrests with velcro straps or metal hooks. Velcro style or hook on style are made for 18" wide chairs. Special sizes available upon request.

Footrest Pad

Velcro 191-1CL \$37.69 ea. Hooks 196-202-CL \$37.84 ea.

Specify color from page 69



H-Strap Belt -

Made with long wearing web material. Prevents feet from falling behind footplates and causing serious pain or injury to patient. Special sizes available upon request.

16-18" Wide Chairs 196-300-CL \$23.29 ea. 20" Wide Chairs 196-301-CL \$23.29 ea. 22" Chairs 196-302-CL \$23.29 ea.

Specify color from page 69



Wheelchair and Walker Pouches

Features:

Made with Naugahyde. Durable and inexpensive. Great for carrying personal items or patient charts.

Wheelchair and Walker Pouches

 A Deluxe Wheelchair Pouch
 192-2CL
 \$27.53 ea

 B Econo Wheelchair Pouch
 192-1CL
 \$21.16 ea

 C Walker Pouch
 249-1CL
 \$19.83 ea

Specify color from page 69



Drainage Bag Covers and Holder

Holder mounts beneath two upholstery screws on back of wheelchair. Adjustable arm for folding chair.

Drainage Bag Covers and Holder

A Cover and Holder 194-1CL \$18.99 ea.

B Bard Bag Cover (Bard Bag #802001) 194-2CL \$16.85 ea.

Specify color from page 69



Standard Cushion

The standard cushion adds comfort to any chair, choose between 2" or 3" thickness. Foam is fire retardant. Choose your covering. This cushion is universal to fit most standard adult 18" and narrow adult 16" wheelchairs. The cushion comes with ties for securing to back of chair.



Standard Cushion

16"x16"x2" 192-4CL \$46.85 ea. 16"x16"x3" 192-8CL \$52.54 ea. 18"x16"x2" 192-3CL \$46.85 ea. 18"x16"x3" 192-7CL \$52.54 ea.

Specify color from page 69

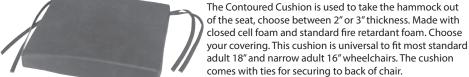
\$72.12 ea.

\$69.45 ea.



Contoured Cushion

16"x16"x2"	190-7CL	\$69.45 ea.
18"x16"x2"	190-5CL	\$69.45 ea.



18"x16"x3" 190-6CL **Wedge Cushion**

Specify color from page 69

16"x16"x3" 190-8CL

Contoured Cushion

The wedge cushion helps prevent patient from sliding forward, choose between three different slants, 1" to 3" slant, 2" to 4" slant or 3" to 6" slant. Foam is fire retardant. Choose your covering. This cushion is universal to fit most standard adult 18" and narrow adult 16" wheelchairs. The cushion comes with ties for securing to back of chair.

Specify color from page 69

\$55.88 ea.	18"x16" with 1" to 3" Slant	191-5CL	\$55.88 ea.
\$59.48 ea.	18"x16" with 2" to 4" Slant	191-7CL	\$59.48 ea.
\$63.09 ea.	18"x16" with 3" to 6" Slant	191-9CL	\$63.09 ea.

Wedge Cushion

16"x16" with 1" to 3" Slant	191-4CL
16"x16" with 2" to 4" Slant	191-6CL
16"x16" with 3" to 6" Slant	191-8CL



Abductor Cushion

16"x16"x3"	192-6CL	\$74.03 ea.
18"x16"x3"	192-5CL	\$74.03 ea.



Abductor Cushion

The abductor cushion helps position patient and prevents patient from sliding forward. Foam is fire retardant. Choose your covering. This cushion is universal to fit most standard adult 18" and narrow adult 16" wheelchairs. The cushion comes with ties for securing to back of chair.

Specify color from page 69

Standard Gel Cushion

Maximum comfort, stability and therapeutic effectiveness. Combination of firm and soft foam with gel. Reversible for comfort level.

Size: 18"x16"x2".

Specify color from page 69

Gel Cushion

Grev Velour Cover 191-054 \$66.27 ea. Black Waterproof and Fire-Retardant Cover 191-068 Disc.



Can't find what you're looking for? Let us make it for you!

Ocelco has its own in house Wood Shop and Custom Upholstery Shop. Let us know what you need and we will make it for you. Special size wheelchair upholstery, custom cushions (see page 56-57), adaptive seating, or whatever you may need. Let Ocelco make it to your specifications. We're here to help, please do not hesitate to call us so we can make your special request for you.


Remember "We're The Friendly People"



Build-A-Cushion

Have a special request? We'll Customize it for you!

Build a cushion to meet your needs and specifications. If there is an option or size you are looking for and it is not listed below, please call and we will be happy to quote you a price and build your cushion today!



Note: No returns on custom built cushions, for more details on returns see company policy on front inside cover.

Choose color and material from page 69

Build Your Part Number Below

Covering Code See page 69 Bottom Top Size Gel Insert Thickness Foam Type **Wood Base** Shape Style

1. Size

1 = 16"x16" N/C 2 = 18"x16" N/C 3 = 20"x16" + \$12.004 = 18"x18" + \$12.005 = 20"x18" + \$16.006 = 22"x18" + \$19.007 = 24"x18" + \$23.00

2. Gel Insert

1 = No Gel Insert N/C 2 = Gel Insert + \$59.00 ea.

3. Bottom Style

1 = Flat N/C 2 = Contoured + \$26.00 ea. 3 = Flat, No Slip Fabric + \$15.00 ea. 4 = Contoured, No Slip Fabric + \$37.00 ea.

4. Top Shape

1 = FlatN/C 2 = Abductor Pad + \$24.00 ea.

5. Thickness **BasePrice**

1 = 1"Thick \$45.16 ea. $2 = 1\frac{1}{2}$ "Thick \$45.16 ea. 3 = 2"Thick \$45.16 ea. 4 = 3"Thick \$50.52 ea. 5 = 4"Thick \$55.26 ea. 6 = 1" to 3" Wedge \$53.67 ea. 7 = 2" to 4" Wedge \$57.07 ea. 8 = 3" to 6" Wedge \$60.47 ea.

6. Foam Type

1 = Standard Foam (Fire Retardant) N/C

 $2 = \frac{1}{2}$ "T-Foam and Standard Foam + \$33.00 ea.

 $3 = 1^{\prime\prime}$ T-Foam and Standard Foam + \$45.00 ea.

7. Wood Base

1 = No Wood Base N/C $2 = \frac{1}{2}$ " 9 ply Marine Grade + \$26.00 ea. Plywood Base

100% GEL Flotation Cushion





The ultimate flotation for prevention and treatment of decubitus problems and maximum seat comfort. Low viscosity water based gel enclosed in heat sealed, heavy gauge vinyl plus cover. **Size:** 18" x 16" x 2"

Cushion

Blue Dacron/Cotton Cover 191-061 \$76.14 ea. Waterproof and Fire-Retardant Cover 191-060 Disc.

ROHO Positioning and Therapeutic Seating System Products



For individuals who require special positioning of the pelvis or thighs and risk of skin breakdown, the Quadtro, with 4" cell height and air in place progressive positioning is the cushion of choice. The Quadtro cushion with the Isoflap valve open, provides the same therapeutic valve as a single compartment high profile cushion.

Quadtro Cushion Choose Size (WxD)

707-501-SZ \$458.15 ea.



With 4" cells, the High Profile is the cushion of choice for individuals who suffer from ischemic ulcers (pressure sores) or who have a history of tissue breakdown. It utilizes a multi-cellular, air-filled design allowing adjustment to the unique contours of the individual user.

High Profile (Single Valve) Choose Size (WxD)

707-506-SZ \$458.15 ea.



The Low Profile single compartment cushion with 2" cells offers active users protection against skin breakdown. 2" interconnected air cells maximize stability of the user while protecting from a potential risk of tissue break down. Lightweight and portable, this cushion is ideal for the active individual.

Low Profile (Single Valve) Choose Size (WxD)

707-507-SZ \$438.10 ea.



The contoured design combined with the simple operation of the ISOFLO® Memory Control Unit provides a new level of postural control and stability that has never been achieved in an air cushion. The contoured design positions the pelvis back in the wheelchair, and centers the user comfortably in the middle of cushion. The ISOFLO® Memory Control Unit locks air into each of the four compartments, providing stability by minimizing side-to-side and front to back motion.

Contour Select Choose Size (WxD)

707-509-SZ \$410.15 ea.



The ENHANCER cushion uses AIR IN PLACE positioning in a uniquely designed two-manifold system for enhanced midline channeling of the femurs, lateral stability and tissue protection.

Enhancer Cushion Choose Size (WxD)

707-510-SZ \$428.96 ea.



Star Cushions

Therapeutic air-flow system providing added stability, positioning and state-of-the-art pressure management.

The Short Contour Cushion (2" cell height) is recommended for the active individual that can perform independent weight shifts, or for those individuals who are at low risk for pressure ulcers. The Short Contour is the perfect cushion for sports enthusiasts as well, providing the ideal seating surface for your everyday chair, sports chair or other sports equipment.

Short Contour Choose Size (WxD)

707-282-SZ \$295.52 ea.



The Mid Contour Cushion (3" cell height) is recommended for individuals who require a cell height that provides a high level of tissue protection and treatment while offering greater ease in transfers in and out of the cushion. The Mid Contour cell height has proven to be ideal for the pediatric client, providing deep immersion for high levels of tissue protection and treatment along with a lower cell height for the pediatric frame.

Mid Contour Choose Size (WxD)

707-283-SZ \$295.52 ea.

The Standard Contour Cushion (4" cell height) is Star Cushion Products premier cushion for the prevention and treatment of pressure ulcers. Flexible, interconnected 4" air cells allow for deep immersion into the cushion providing constant low pressures across the contact seating surface. In addition, the cells move and shape to the contact area providing a low shear, low friction surface ideal for the prevention and healing of up to and including a Stage IV pressure ulcer.

Standard Contour Choose Size (WxD)

707-284-SZ \$288.06 ea.

The CXR Cushion is designed to minimize coccyx pressures through a combination of 2" Cells under the coccyx area, and 4" cells throughout the remaining cushion surface. The dual valve configuration allows you to adjust both the 4" and 2" cells separately achieving individualized immersion, and ultimately constant low sitting pressures. The 2" cells allow for immersion while also providing added relief and protection under the coccyx area. 16 standard configurations address specific individualized seating needs. Ideal for the individual who has, or is at risk for the development of pressure ulcers.

CRX with Coccyx Area Choose Size (WxD)

707-281-SZ \$343.28 ea.





Starlock Cushion

The Starlock cushion is designed to provide continuous support by submersing the user into a cushion of multiple air-filled cells, maneuvering to a desired position then "locking" the vital posture. Cushion personalization is taken to a new level through Starlock's patented technology called "lockpockets". This unique patent pending cushion enables varying degrees of air-flow communication between cells, and can be utilized with or without enabling the "lockpockets".

2" Cell Height, Single Valve Choose Size (WxD)

707-285-SZ \$319.40 ea.

3" Cell Height, Single Valve Choose Size (WxD)

707-286-SZ \$319.40 ea.

4" Cell Height, Single Valve Choose Size (WxD)

707-287-SZ \$326.87 ea.



More Products Web: www.ocelco.com email: cs@ocelco.com Tel: 1-800-328-5343 Fax: 1-866-829-9744

Ring Cushion



16" Inflatable Vinyl Ring

20 gauge heavy-duty vinyl. Unique Roberts valve for easy inflation.

Vinyl Ring 206-900 \$12.18 ea.




Inflatable Rubber Ring

Top quality rubber. Special valve designed for easy inflation.

Rubber Ring 206-901 \$25.71 ea.

Wheelchair Pad



Provides soft support and pressure relief.

Prevents sliding which promotes correct positioning.

Wheelchair Pad

2" (standard) 206-519 \$13.73 ea. 3" 206-520 \$17.55 ea.

Wheelchair Cushion with Back Support



Promotes good posture while providing proper support.

Wheelchair Cushion

206-521 \$25.57 ea.

Stainless Steel Fixed Clamp



Black, zinc plated stainless steel Fits 7/8" or 1" Tubing 702-002 \$6.47 ea.

Healthcare Equipment & Parts "We've The Friendle People"

Seat and Back Cushion



Cushions

Standard 191-041 Disc. Reclining 191-044 Disc.

Aluminum Flip Down Abductor Bracket



Black, Anodized Aluminum
Bracket 706-001 \$100.35 ea.

Aluminum Hip, Thigh and Trunk Support Bracket



Black, Anodized Aluminum

Brackets

 Straight
 703-001
 \$20.94 ea.

 1" Offset
 703-002
 \$22.33 ea.

 2" Offset
 703-003
 \$22.33 ea.

Stainless Steel Standard Clamp



Black, zinc plated stainless steel **Standard Clamp** \$10.86 ea.

Fits 7/8"Tubing 702-001 Fits 1"Tubing 702-003

Clamp-On Trunk Support Bracket



Black, Anodized Aluminum Fits 7/8" or 1"Tubing 702-010 \$75.47 ea.

S/S Quick Release Clamp



Black, zinc plated stainless steel **Standard Clamp** \$17.82 ea.

Fits 7/8"Tubing 702-007 Fits 1"Tubing 702-008

S/S Adjustable Drop Hook

Drop HookFits 7/8"Tubing

\$14.20 ea. g 701-007

Fits 1"Tubing 701-008
Black, zinc plated stainless steel

Includes attaching hardware

Stainless Steel Standard Drop Hook 1"Drop 1-1/2"Drop



Black, zinc plated stainless steel **Includes attaching hardware**

Fits 7/8" Tubing \$6.47 ea. 1" Drop 701-001 1-1/2" Drop 701-004 2" Drop 701-002 2-1/2" Drop 701-005 3" Drop 701-003

Fits 1" Tubing

1"Drop (\$13.78) 701-009 1-1/2"Drop (\$6.47) 701-012 2"Drop (\$6.47) 701-010 2-1/2"Drop (\$6.47) 701-013 3"Drop (\$6.47) 701-011

WheelchairParts.com

for additional products & options

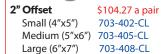
Fixed Trunk Support

Made with Naugahyde, nylon, or mesh, 1/2" foam and 1/2" wood. Attaches to either drop hook or solid backs. Black, anodized aluminum bracket makes it adjustable. Special sizes and materials available upon request.



Choose color and material from page 69

, ,	\$80.20 a pair 703-400-CL 703-403-CL	Small (4"x5") Medium (5"x6")	
Large (6"x7")	703-406-CL	Large (6"x7")	



\$104.27 a pair

703-401-CL

703-404-CL

703-407-CL

Clamp-On Trunk Support

Made with Naugahyde, nylon, or mesh, $\frac{1}{2}$ " foam and $\frac{1}{2}$ " wood. Attaches to 1" or 7/8" tubing. Black, anodized bracket makes it adjustable. Special material and sizes are available upon request. Sold in pairs.

Choose color and material from page 69

runk Support	\$140.36 a pair
Small (4"x5")	703-421-CL
Medium (5"x6")	703-423-CL
Large (6"x7")	703-425-CL



Flip Down Abductor Pad and Bracket

Made with Naugahyde, nylon, or mesh, 1/2" closed cell foam and wood. Attaches to either drop hook or solid seats. Black, anodized aluminum bracket with stainless steel components make it adjustable.

Choose color and material from page 69

Abductor Pad and Bracket	\$121.99 ea.
Small (5"x3"x4")	706-200-CL
Medium (6"x4"x5")	706-201-CL
Large (7"x4-1/2"x5")	706-202-CL



Adjustable Drop Hook Back

Made with Naugahyde, nylon or mesh, 1" foam, and $\frac{1}{2}$ " wood. Fits 18" adult wheelchair. Special sizes and materials available upon request. Black, zinc plated stainless steel hardware.

When ordering specify: Proposed Make of Chair, Proposed Model of Chair, Width of Chair and Arm style (Removable or Fixed Arms).

Choose color and material from page 69

Hooks	
Fits 7/8"Tubi	ing
701-300-CL	\$189.55 ea.
Fits 1"Tubing	g
701_301_CI	\$180 55 02

Standard Clamp with Adjustable

Quick Release with Adjustable Hooks

Fits 7/8"Tubing 701-303-CL \$194.90 ea. Fits 1"Tubina 701-304-CL \$194.90 ea.



Solid Back Insert

Made with Naugahyde, nylon or mesh, 1" foam, and ½" wood. 141/2"x151/2", fits 18" adult wheelchair. Special sizes and materials available upon request.

When ordering specify: Proposed Make of Chair, Proposed Model of Chair, Width of Chair and Arm style (Removable or Fixed Arms).

Choose color and material from page 69

Solid Back Insert 701-4CL \$77.20 ea.





Choose color and material from page 69

Adjustable Drop Hook Seat

Made with Naugahyde, nylon, or mesh. 11/2" foam and ½" wood. Fits 18" adult wheelchair. Special sizes and materials available upon request. Black, zinc plated stainless steel hardware.

When ordering specify: Proposed Make of Chair, Proposed Model of Chair, Width of Chair and Armstyle (Removable or Fixed Arms).

Standard Clamp with Adjustable Hooks

Fits 7/8"Tubing 702-300-CL \$176.45 ea. Fits 1"Tubing

702-301-CL \$176.45 ea.

Quick Release with Adjustable Hooks

Fits 7/8"Tubing 702-303-CL \$182.46 ea. Fits 1"Tubina 702-304-CL \$182.46 ea.



Solid Back Insert

Made with Naugahyde, nylon or mesh, 1" foam, and 1/2" wood. 141/2" x151/2", fits 18" adult wheelchair. Special sizes and materials available upon request.

When ordering specify: Proposed Make of Chair, Proposed Model of Chair, Width of Chair and Arm style (Removable or Fixed Arms).

Choose color and material from page 69

Solid Back Insert 701-4CL \$77.20 ea.



Made with Naugahyde, nylon or mesh, 1" foam, and ½" wood. Fits 18" adult wheelchair. Special sizes and materials available upon request. Black, zinc plated stainless steel hardware.

When ordering specify: Proposed Make of Chair, Proposed Model of Chair, Width of Chair and Arm style (Removable or Fixed Arms).

Choose color and material from page 69

Standard Clamp with Adjustable Hooks

Fits 7/8"Tubing 701-300-CL \$189.55 ea. Fits 7/8"Tubing 701-303-CL \$194.90 ea. Fits 1"Tubing 701-301-CL \$189.55 ea. Fits 1"Tubing

Quick Release with Adjustable Hooks

701-304-CL \$194.90 ea.



Hip and Thigh Support Pads

Made with Naugahyde, 1" foam and 1/2" wood with straps to attach to chair. Sold in pairs.

Choose color and material from page 69

Support Pads \$65.17 a pair 15"x4-1/2" 703-204-CL



Fixed Hip and Thigh Supports

Made with Naugahyde, nylon, or mesh, 1/2" foam and 1/2" wood. Attaches to either a drop hook or solid seat. Black, anodized aluminum bracket makes it adjustable. Size: 16"x5" with specialty sizes available. Sold in pairs.

Choose color and material from page 69

Hip and Thigh Support

Straight 703-200-CL \$74.86 a pair 1" Offset 703-201-CL \$80.20 a pair 2" Offset 703-202-CL \$80.20 a pair



Adjustable Head and Neck Support

Made with naugahyde, nylon, or mesh, 1/2" closed cell foam. Attaches to drop hooks or solid backs. Black, anodized aluminum bracket makes it adjustable. Special sizes and materials available upon request.

Choose color and material from page 69

Head and Neck Support 705-200-CL \$86.89 ea.



PVC Shower/Commode Chairs

Features:

Deluxe elongated extra heavy-duty contoured open front seat.

All casters and backs are double wall reinforced with schedule 40, 1" PVC.

Aesthetically pleasing, with curved arms (no sharp edges).

Anti-slip safety hand grips (Arm Section).

Fast drying and removable mesh back.

Personal pouch/pocket.

All models fit over standard height toilet seats.

Structurally designed with 30% more security (with four stainless steel bolts on commode seat).

All casters have threaded stem for extra security and safety, casters will not fall or pull out with normal use.

Chairs shipped Royal Blue unless otherwise specified.

CUSTOM SIZE

Custom Sizes and configurations are available upon request. Most Chairs can be built to your specifications.





Specify color from page 69

Vertical Open Front

CASTER UPGRADES MUST BE PLACED WITH ORDER

Size	ze Description Caster Size		Part#	Price
15"	Small PVC Commode/Shower Chair	Standard w/ 3" Heavy Duty	223-737-CL	\$144.26 ea.
Twin Wheel Caster Upgrade 3"Twin Wheel		243-210	No Charge	
	Twin Wheel Caster Upgrade	4"Twin Wheel	243-211	\$39.22 set
	Heavy Duty Wagner Caster Upgrade	4" Heavy Duty Wagner	243-216	\$35.29 set

Specifications:

15" Between Arms: 16.5" Seat Clearance:

Dimensions: 19"x21.25"x38" Weight Capacity: 300 lbs.

Size	Description	Caster Size	Part#	Price
18"	Standard PVC Commode/Shower Chair	Standard w/ 3" Heavy Duty	223-700-CL	\$155.22 ea.
18"	Folding PVC Commode/Shower Chair	Standard w/ 3" Heavy Duty	223-707-CL	\$176.12 ea.
18"	Tilted Seat PVC Commode/Shower Chair	Standard w/ 3" Heavy Duty	223-713-CL	\$140.98 ea.
18"	Vertical Open PVC Commode/Shower Chair	Standard w/ 3" Heavy Duty	223-706-CL	\$182.09 ea.
	Twin Wheel Caster Upgrade	3"Twin Wheel	243-210	No Charge
	Twin Wheel Caster Upgrade	4"Twin Wheel	243-211	\$39.22 set
	Heavy Duty Wagner Caster Upgrade	4" Heavy Duty Wagner	243-216	\$35.29 set
	Heavy Duty Wagner Caster Upgrade	5" Heavy Duty Wagner	243-217	\$58.82 set

Specifications:

18" Between Arms: Seat Clearance: 17.5""

22"x22.75"x38.5" Dimensions:

Weight Capacity: 300 lbs.

Size	Description	Caster Size	Part#	Price
21"	PVC Commod/Shower Chairs	Standard w/ 3" Heavy Duty	223-721-CL	\$182.09 ea.
	Heavy Duty Wagner Caster Upgrade	4" Heavy Duty Wagner	243-216	\$35.29 set
	Heavy Duty Wagner Caster Upgrade	5" Heavy Duty Wagner	243-217	\$58.82 set

Specifications:

Between Arms: 21" Seat Clearance: 18.75"

Dimensions: 25"x25.5"x38.5" Weight Capacity: 350 lbs.

Available At

More Products Web: www.ocelco.com email: cs@ocelco.com

Tel: 1-800-328-5343 Fax: 1-866-829-9744





Harvy Hard Wood Cane 1" x 36"

Price: \$15.41

SKU: 241-123-CL



Voyager Euro-Style Rollator

Price: \$217.57

SKU: 240-306-CL



3-In-1 Toilet Assist Commode with Back

Price: \$113.93

SKU: 221-108



Drive Medical Power Neb Ultra Nebulizer

Price: \$37.90

SKU: 207-279



Drive Compact Compressor Nebulizer

Price: \$52.80

SKU: 207-281



Dynarex Compressor Nebulizer

Price: \$31.37

SKU: 207-210



Rock King X300

Rock-King X3000 Wheelchairs are ideal for patients who need safety and supportive comfort while reducing or eliminating the need for protective restraints.

Features:

Chair Color: Ambiance/Brown

Seat Height from Floor (Adjustable in 1-inch increments): 19"

Overall Width: 28.5"

Chair Weight (no accessories) 63 lb.

Overall Length (without footrests) 32"

Seat Width: 20" Seat Depth: 16"

Height of Backrest from Seat: 32"

Weight Capacity: 350 lbs

Rock King X3000 Wheelchair

20"Wide Rock King X3000

285-500 \$1,968.75 ea. **Optional Elevating Legrests**

285-554 \$473.24 ea.

NEW PRODUCT



Steel Transport Chair

Specifications:

Overall Width 17" Chair: 18" Back Height: 18" Overall Width 19" Chair: 20" Seat Width: 17" and 19"

Width Folded: 8" Seat Depth: 16"

Overall Height: 39" Length w/Rigging: 33"

Floor to Seat Height: 19" Weight Capacity: 250 lbs. Silver Vein frame finish

Fixed Full Arms

17" Wide 010-334 \$152.57 ea. 19" Wide 010-336 \$152.10 ea.





Silver Sport 2

Features:

Powder coated silver vein steel frame.

Padded armrest.

Embossed vinyl upholstery is durable, lightweight, attractive and easy to clean.

Urethane tires mount on composite wheel provides durability and low maintenance.

Push to lock brakes.

Carry pocket on backrest provides additional convenience.

Weight capacity: 250 lbs.





16" Wide Wheelchairs

Fixed Arms with Footrests 010-122-F Disc. Fixed Arms with Legrests 010-122-L Disc. Detachable Desk Arms with Footrests \$206.90 ea. 010-123-F Detachable Desk Arms with Legrests 010-123-L \$238.61 ea. 18" Wide Wheelchairs Fixed Arms with Footrests 010-125-F \$211.33 ea. Fixed Arms with Legrests 010-125-L \$229.03 ea. Detachable Desk Arms with Footrests 010-124-F \$206.90 ea. Detachable Desk Arms with Legrests \$218.31 ea. 010-124-L

20" Wide Wheelchairs

Detachable Desk Arms with Footrests 010-128-F \$211.67 ea. Detachable Desk Arms with Legrests 010-128-L \$221.04 ea.

More Products Web: www.ocelco.com email: cs@ocelco.com Tel: 1-800-328-5343 Fax: 1-866-829-9744

Foldable Seated Knee Scooter

Foldable Seated Knee Scooters are proven, durable mobility aid that provides maximum mobility for a full range of foot, ankle, knee, and leg injuries. This scooter keeps the injured leg cradled and elevated which hastens recovery by keeping the injured area from bearing any weight without sacrificing any mobility. A perfect alternative to those who cannot use a traditional knee scooter.

Features:

- A firm, yet soft foam calf pad that can be attached to either side accommodate and elevate the injured leg.
- Adjustable handlebar and seat height allow you to cruise in optimal comfort.
- Dual handle-mounted lockable brakes are able to bring the R270 to a complete stop.
- Premium thickly padded seat reduces strain and fatigue from extended use.
- Easily folds for quick storage and transportation.
- A free attachable wire basket is included to have hands free access to your daily necessities.
- 300 lb. Weight Limit

Color Choice

Blue 240-189-69 \$231.34 ea. Red 240-189-20 \$231.34 ea.

Knee Walker -

Knee Walkers make relying on upper body strength to achieve uncomfortable results with crutches a problem of the past. This knee scooter is ideal for individuals recovering form foot surgery, breaks, sprains, amputations, ulcers, or other lower leg and foot related injuries.

Features:

- Contoured, soft padded knee platform keeps the injured leg from bearing any weight.
- Adjustable knee platform and handlebar height.
- Dual handle-mounted lockable brakes to control your speed and switch into parking mode.
- Easy to fold and store for simpler transportation.
- Tucked in rear wheels to eliminate the chance of colliding with during use.
- 300 lb. Weight Limit

240-187 \$164.44 ea.

Bariatric Knee Walker

Features:

Weight Capacity of up to 500 lbs.

Fixed steering to ensure the user does not tip over from awkward turns.

Adjustable rear wheels to accommodate either leg and prevent collision during use.

A lockable brake crowns the top of the handlebar offering control and a parking mode.

Folds down flat easily allowing for effortless transportation and storage

240-190 \$246.27 ea.

Drive Medical Trigger Release Walker w/ 5" Wheels



240-178-AD \$71.67 ea.

MRI Safe Bariatric Walker



240-108 \$340.52 ea.



Invacare Heavy Duty Dual Release Paddle Walker



up to 500 lbs

240-183 \$154.10 ea.



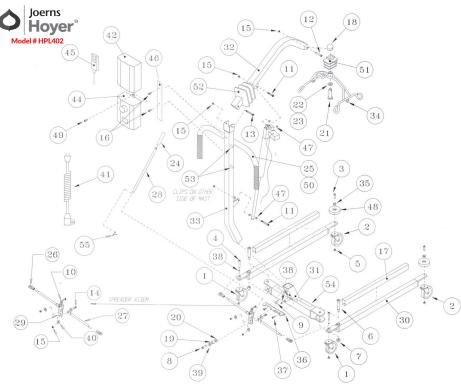


Fig.	Part#	Description	Price					
1	300-137	3" Dual Wheel Caster w/Brake	Disc.					
2	300-138	3" Dual Wheel Caster w/o Brake	\$80.10 ea.		Visit	our Website for		
3	300-139	Screw (3/8-16 x 1 1/2")	\$5.42 ea.		٨٨٨	itonal Accessories		
4	300-140	Screw (3/8-16 x 2 1/2")	\$13.51 ea.		Addi	itoriai Accessories		
5	300-331	Lock Nut (3/8")	\$6.12 ea.					
6	300-127	Bolt (5/8-11 x 2 3/4")	\$33.51 ea.	Fig.	Part #	Description	Pric	:e
7	300-141	Nut (5/8-11)	\$3.86 ea.	33	300-168	Mast Only	\$168	47 ea.
8	300-134	Bolt (3/8-16 x 1")	\$12.37 ea.	34	300-169	Cradle Only		.04 ea.
9	300-142	Bolt (1/2-13 x 3/4")	\$15.49 ea.	35	300-207	Leg Bumper Spacer	\$5.08	
11	300-143	Bolt (5/16-18 x 1 3/4")	\$7.39 ea.	36	300-170	Spreader Lock		7 ca. 51 ea.
12	300-144	Bolt (5/16-18 x 2")	\$7.54 ea.	37	300-171	Screw (1/4-20 x 3/4")	\$8.07	
13	300-145	Bolt (5/16-18 x 2 1/2")	\$10.71 ea.	38	300-171	Washer (5/8 x 3/8" x 1/16")	\$2.42	
14	300-146	Bolt (5/16-18 x 3/8")	\$18.15 ea.	39	300-172	Washer (91.00 x .530 x .062)	\$3.28	
15	300-147	Nut (5/16-18	\$0.79 ea.	40	300-173	Washer (3/4 x 5/16" x 1/16")	\$0.6	
16	300-148	Screw (10-32 x 3/8")	\$3.17 ea.	41	300-175	Power Cable		71 ea.
17	300-149	Plastic Scuff Guard	\$47.09 ea.	42	300-173	Battery Box		5.36 ea.
18	300-151	Pivot Spacer for Cradle	\$34.07 ea.	43	300-185	Actuator		57.22 ea.
19	300-124	Spring Spacer (1/2" x 1" x 3/4")	\$47.53 ea.	44	300-186	Control Box		.90 ea.
20	300-153	Washer (1" x 17/32" x 1/16")	\$5.59 ea.	45	300-187	Hand Set		.00 ea.
22	300-155	Thrust Washer	\$19.90 ea.	46	300-187	Mounting Bracket for Contro		
24	300-105	Black Plastic Grip	\$23.54 ea.	47	300-188	Washer (5/8" x 3/8" x 1/8")	JI DOX	\$3.94 ea.
25	300-159	Foam Grip Tie Rod End	\$30.84 ea.	48	300-109	Front Leg Bumper		\$68.84 ea.
26 28	300-205 300-161		\$24.73 ea. \$47.47 ea.	49	300-190	Mounting Screw for		\$0.92 ea.
28 29	300-161	Spreader Handle Adjusting Lever	\$47.47 ea. Disc.	47	300-191	Battery & Control Box		30.92 ea.
30	300-206		\$116.81 ea.	50	300-208	Plug (7/8")		\$3.86 ea.
30 31	300-164	Base Leg Center of Base	\$116.81 ea. \$260.78 ea.	51	300-208	Cradle Boot		\$55.56 ea.
32	300-163	Boom Only	\$168.38 ea.	52	300-192	Mast/Boom Boot		\$69.39 ea.
32	300-167	воот Опу	\$108.38 ea.	52	300-193	IVIdSt/DUUIII BUUT		309.39 ea.



Hoyer® Versatile

Features:

Non-sway cradle increases patient stability.

Same durable rectangular tubing construction found on more expensive lifters.

Full travel height range allows lifting from floor.

Easy to adjust base legs lock securely into open and closed positions. Disassembles for easy storage.

Manufactured by the most recognizable name in patient lifting. Accommodates Hoyer 4-point slings and traditional slings.

Weight Capacity: 400 lbs.

Convenient rotating pump handle allows operation from both sides of lifter.

Priced for reimbursement.

Hydraulic Patient Lifter

Painted 302-120 \$769.44 Chrome 302-122 \$840.28

Tel: 1-800-328-5343

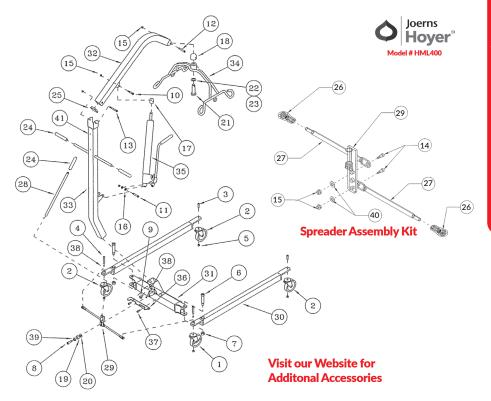


Fig.	Part #	Description	Price
1, 4, 5, 38 1-9, 14, 15, 19, 20, 24, 26-31, 36-40	300-258 300-259	Kit, caster, rear, w/brake Kit, base complete	\$228.38 ea. \$849.91 ea.
10, 12, 13, 15, 25, 32	300-260	Kit, boom and hardware	Disc.
10-13, 15-17 12, 15, 18, 21, 22	300-261 300-262	Kit, hardware, jack/boom Kit, hardware, cradle	Disc. \$69.06 ea.
12, 15, 18, 21, 22, 34	300-263	Kit, cradle, complete	\$219.25 ea.
2, 3, 5	300-264	Kit, caster, front w/o brake	\$88.53 ea.
2, 4, 5, 38	300-265	Kit, caster, rear w/o brake	
24	300-266	Kit, grips (set of 4)	\$14.59 ea.
24, 28	300-267	Kit, spreader handle	\$44.33 ea.
35	300-176	Kit, Jack assembly	\$431.03 ea.
4, 11, 13, 15, 16, 33, 41	300-268	Kit, mast and hardware	\$236.16 ea.
4, 8, 14, 15, 19, 20, 24, 26-29, 36-40	300-269	Kit, spreader assembly	\$328.69 ea.

Classic Hoyer®

The Hoyer Lifter is designed to safely and comfortably transfer a person from bed to chair, commode or car protecting both the person being transferred and the attendant from strain or injury. Designed for easy operation, Hoyer lifters are available with interchangeable adjustable "U" or nonadjustable "C" bases with a chrome finish.

Maximum Weight Capacity: 400 lbs.

Hydraulic Patient Lifter

"U" Base	302-110	\$809.72
"C" Base	302-111	\$950.25

Visit our Website for Additional Accessories



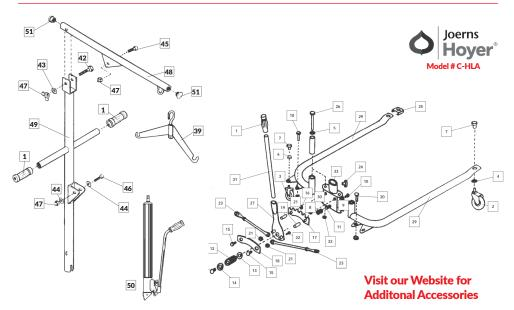




Fig.	Part #	Description
1	300-195	Actuator
2	300-196	Clevis Pin (10 x 38.5)
3	300-184	Battery Box
4	300-197	Control Box
5	300-175	Power Cable
6	300-198	Hand Set
7	300-199	Actuator in Base
8	300-200	Clevis Pin (Base Actuator)
9	300-201	Front Caster
10	300-202	Rear Locking Caster

2 3 4 **Price** \$2,307.10 ea. 6 Disc. 1 \$296.36 ea. \$446.12 ea. \$85.71 ea. \$210.76 ea. \$1,079.62 ea. Disc. 7 Disc. 8 Disc. 10 9

Visit our Website for **Additional Accessories**



\$23.54 ea.
\$23.05 ea.
\$25.36 ea.
\$47.53 ea.
\$52.51 ea.
\$53.00 ea.
\$107.43 ea.
\$21.59 ea.
\$18.95 ea.
\$517.24 pr.
\$78.29 ea.
\$55.44 ea.
\$156.60 ea.
\$177.36 ea.
\$28.27 ea.
\$281.82 ea.
\$362.07 ea.
\$431.03 ea.
Disc.
Disc.



Model # C-HLA-2

Visit our Website for **Additional Accessories**

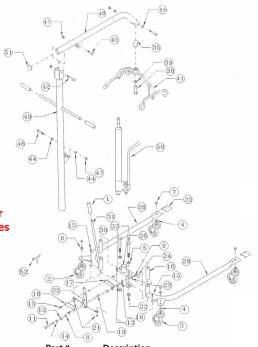


Fig.	Part #	Description	Price
1	300-105	Hand Grip, Black Plastic	\$23.54 ea.
1, 31	300-130	Chrome Handle w/Grip	\$55.44 ea.
1,49	300-158	48" Chrome Mast Standard	\$362.07 ea.
1-33	300-131	"U" Base Assembly	\$861.14 ea.
12	300-124	Spring Spacer	\$47.53 ea.
2, 4, 7	300-109	4" Caster, Front w/o Brake	\$53.00 ea.
24	300-119	Mast End Lock	\$21.59 ea.
25	300-120	Base Leg End Cap	\$18.95 ea.
28, 29	300-129	Chrome Base Legs Left & Right	\$517.24 ea.
3, 4, 7, 6	300-110	4" Chrome Caster w/Brake	\$78.29 ea.
35-41	300-135	Cradle Assembly	\$265.45 ea.
35-41, 48	300-181	Retro Fit Boom & Cradle	\$555.17 ea.
42-47	300-157	Boom Hardware Kit	\$28.27 ea.
45, 47, 48	300-136	Boom Tube Assembly	\$281.82 ea.
32, 26, 24, 30, 33, 10, 5	300-288	Center Channel Hardware Kit	\$156.60 ea.
50	300-176	Chrome Hydraulic Jack w/Twist Knob Release	\$431.03 ea.



Visit our Website for **Additional Accessories**

			1	5
Fig.	Part#	Description	Price	4
1	300-135	Cradle Assembly	\$265.45 ea.	
2	300-136	Boom Tube Assembly	\$281.82 ea.	_
3	300-176	Chrome Hydraulic Jack w/Twist Knob Release	\$431.03 ea.	°t - CB - +-0
4	300-158	48" Chrome Mast, Standard	\$362.07 ea.	
5	300-266	Grips (Set of 4)	\$14.59 ea.	П д
6	300-204	"C" Base Assembly	\$1,322.41 ea.	
			6	3



Drive Medical's Premium Bath Bench

Drive Medical's Premium Bath Bench with Arms and Back is a sturdy, lightweight bathing aid that provides a safe and secure surface for patients to sit during a shower, bath or medical procedure.

Specifications:

- Width (outside legs): 17"
- Seat Width: 21"
- Depth (outside legs): 14"
- Seat Depth: 2.25"
- Seat Height: 16" to 20.5" - Weight Capacity: 350 lbs

226-200 \$91.84 ea.

Features:

- Easy tool free height adjustment.
- Enhanced comfort seat fits all shapes and sizes.
- Tool free removable back, legs and arms.
- Lightweight design has large stable legs with soft non-slip feet.
- 350 lb. Weight Capacity.



Robotec Bonn Shower Chair

Rebotec Bonn shower chairs have a soft and durable polyurethane seat cover for comfortable seating and easy cleaning. The shower chair has 5" hospital grade swiveling and locking castors for secure transfer.

Specifications:

Height: 40" Width: 22" Depth: 34" Seat Height: 20.8" Seat Width: 18" Seat Depth: 18" Max Weight: 290 lbs

Castor: 5"

208-078 \$407.46 ea.

Features:

- Safety belt for waist
- Belt comfort pad
- Arm rest
- Iv pole



Visit Our Website www.ocelco.com For A Large Line of Medical Equipment

Compact Blood Pressure Reader

Compact Blood Pressure Readers portable compact design provides cordless on the go use, the automatic BP monitor comes with sturdy carrying case for safe travel and storage.

- Battery powered mode: requires three AAA batteries (included)
- Micro-USB power cable (not included)
- Lenath: 4"
- Width: 4"
- Height: 1.6"
- Arm cuff fit most arms ranging from 8.66" 16.5"

Measurements:

- Systolic blood pressure
- Diastolic blood pressure
- Pulse rate (in beats per minute)

- Digital blue LCD display
- Low battery indicator

264-538 \$48.02 ea.

- Compact portable design
- Quick, accurate readings
- Bright, easy to read LCD display
- Two user capability with 180 measurement memory
- Flexible fit arm cuff most adult arm sizes

Drive Medical 12" Suction Cup Grab Bar



Features:

- Indicator "safe secure" suction or "re-affix" suction
- Large suction cups provide an extremely strong hold
- Will not damage property

220-328 \$29.13 ea.

Standard Utility Tips



These tips can be used on many different items such as Walkers, Canes, Crutches, Quads, Commodes, and many other items.

Features:

- Fits 7/8"Tube
- Set of 4
- Black 250-217 \$4.18 set

ChoiceMMed C29C **Pulse Oximeter**



Features:

- Measures Oxygen Levels
- Measures Pulse Rate
- Carrying Case Included



Safety Belts

Made with long wearing web materials. Choose between a simple two piece belt with velcro buckle, plastic buckle or auto buckle. Equipped with your choice of ends to attach to wheelchair, axle mount or beneath upholstery screws. The belts come in three standard sizes, special sizes are available upon request. Specify color of webbing when ordering your belts.

Note: Length of belt includes 18" for back of wheelchair. Example: Actual length of 60" belt is only 42".

Velcro Buckle -

A. Upholste	ry Screw M	lount	\$14.96 ea.	B. Axle Mou	nt \$15.75 ea
60" Belt		190-11	I1-CL	60" Belt	190-129-CL
72" Belt		190-10)3-CL	72" Belt	190-130-CL
90" Belt	(\$15.65)	190-11	3-CL	90" Belt	190-131-CL

Plastic Buckle —

C. Upholste	ery Screw Mount	\$15.44 ea.	D. Axle Mou	ınt \$16.28 ea.
60" Belt	190-112-CL		60" Belt	190-126-CL
72" Belt	190-124-CL		72" Belt	190-127-CL
90" Belt	190-125-CL		90" Belt	190-128-CL

Auto Buckle -

E. Upholstery Screw Mount	F. Axle Mount \$23.23 ea.		
60" Belt (\$22.38) 190-104-CL	60" Belt 190-116-CL		
72" Belt (\$23.23) 190-122-CL	72" Belt 190-120-CL		
90"Belt (\$23.23) 190-123-CL	90" Belt 190-121-CL		

See Page 69 for Web Colors

Safety Belt & Cuff



The patented cuff provides added safety. Eliminates easy access to the velcro closure ensuring fewer accidents. Mounts beneath upholstery screws on back of chair. Special sizes upon request. See Page 69 for Web Colors

Safety Belts and Cuff \$14.96 ea.
Wheelchair Belt 60" 190-100-CL
Wheelchair Belt 72" 190-101-CL
Geri-Chair 72" 190-102-CL

Butterfly Safety Belt



Made with 1½" web, 1½" plastic side release buckles and Naugahyde. Attaches to wheelchair beneath upholstery screws or screws to solid backs. Ideal for patients needing extra support while sitting in chair. Specify color of Naugahyde and webbing when ordering. Special sizes available.

See Page 69 for Naugahyde Colors

Butterfly Safety Belt \$48.80 ea.

Small 190-117-CL Medium 190-118-CL Large 190-119-CL

Stainless Steel Trays



Stainless Steel Open Corners Tray

213-105-SM \$83.33 ea. 213-105-MD \$90.57 ea.



Stainless Steel Tray Open Corers

213-107 \$83.33 ea.



Stainless Steel Tray

213-109-SM \$49.18 ea. 213-109-MD \$82.51 ea.





Heavy Duty Pill Crusher

The Ocelco Die-Cast Metal Pill Crusher easily reduces pills to powder, strong enough for institutional use, perfect for hospitals, nursing home, and pharmacies.

Features:

Easily reduces pills to powder.

Strong enough for institutional use.

Can be mounted to med-carts, table tops, etc. with mounting base. Rubber base pads reduce reverberation between crusher and surface. Nylon washers reduce reverberation between the handle and the base.

New Changes mean a 50% Quieter Pill Crusher!



Metal Pill Crusher 104-233 \$76.43 ea. 3/4 oz. Souffle Cups, 1000 ct 104-246 \$19.59 ea. 3/4 oz. Souffle Cups, 5000 ct 104-245 \$84.31 ea.





Rubber Base Pads reduce reverberation between Pill Crusher and Table Surface





reduce reverberation between the Handle and Base







Cover with second cup to prevent cross contamination



Squeeze handles with only enough pressure to break the pill. Move the handle up and down lightly while rotating the cups.



Remove cups. Now you are ready for next use.

Hand-Held Pillcrusher

The Hand-held Pillcrusher has a die-cast body with an enamel finish. The unique handle design makes the crushing process effortless. Pills are crushed in patented bags. Each crusher is sold with 50 bags.



Uses 2 1/2" X 2" Sani-Safe Crush Bags

Hand Held Pill Crusher

104-696 \$20.76 ea.

Pill Crushing Bags 2 1/2" X 2" Roll of 100 104-656 \$6.41 ea.

Pill Crushing Bags 4" X 2" Roll of 100 104-661 \$6.41 ea.

Ocelco's Pill **Crushing Bags**





Lower Medicine Retention than any other pill crushing bag, giving you the entire pill you've crushed.

Pill Counter with Spatula 104-210 \$9.80 ea.



Pill Splitter 104-236 \$5.25 ea.



Available At

More Products Web: www.ocelco.com email: cs@ocelco.com Tel: 1-800-328-5343 Fax: 1-866-829-9744

Naugahyde Material













67 Dark Blue 68 Royal Blue 27 Burgundy 23 Mauve











54 Dark Green 57 Jade

46 Black 44 Gray

83 Nutmeg

Nylon Material













60 Royal Blue 29 Red

89 Dark Brown 59 Green

48 Black

93 White

Mesh Material











Webbing Material















18 Navy Blue 69 Royal Blue 22 Red

42 Black

Shower/Commode Chair Material
















46 Black







56 Lime









20 Red

70 Orange

Green

Anti-Microbial Boardwalk Colors



















Stethoscope and Blood Pressure/Sphygmomanometers



46 Black

























Visit us online WheelchairParts.com

for additional products & options



Wheelchair Parts

Presorted Standarr U.S. Postage Paid Ripon, WI Permit No. 100



Attention: Director of Maintenance

Shop Online www.ocelco.com or call 800-328-5343.

We're The Friendly People

LOG ON TODAY TO SAVE TIME AND MONEY WHEN YOU ORDER ONLINE

Local 1-218-828-7788
Toll Free 1-800-328-5343
Fax 1-866-829-9744
web www.ocelco.com

1111 Industrial Park Road Brainerd, MN 56401



Serving Your Needs Since 1974







